Compact cylinder, Series KPZ-SC

R452000683

General series information Compact cylinder, Series KPZ-SC

■ Pneumatic cylinders with reinforced piston rod, featuring high resistance to shocks and radial loads. Typically used in conveyor belts and other special machinery, to allow stopping loads smoothly and safely, up to 90Kg weight. Mounting holes dimensions are compatible with NFE 49-004.





Technical data

Industry Industrial

Standards Based on NFE 49004

Piston Ø 32 mm Stroke 15 mm Ports G 1/8

Functional principle Single-acting, extended without pressure

Cushioning Elastic cushioning
Magnetic piston Piston with magnet

Cylinder special features Roller version

non-rotating 6,3 bar

Pressure for determining piston forces

Retracting piston force 309 N
Extracting piston force 507 N
Min. ambient temperature -20 °C
Max. ambient temperature 80 °C
Working pressure min. 2 bar
Working pressure max 10 bar



Spring force max. 35 N

Max. permissible radial bearing load 2670 N

Max. permissible radial bearing load F during 420 N

switching operation

Medium Compressed air

Min. medium temperature $-20~^{\circ}\text{C}$ Max. medium temperature $80~^{\circ}\text{C}$ Max. particle size $50~\mu\text{m}$ Oil content of compressed air max. $5~\text{mg/m}^3$

Material

Piston rod Stainless Steel
Material, front cover Aluminum
Cylinder tube Aluminum
End cover Aluminum
Part No. R452000683

Technical information

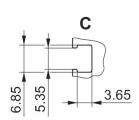
The pressure dew point must be at least 15 °C less than ambient and medium temperature and may not exceed 3 °C.

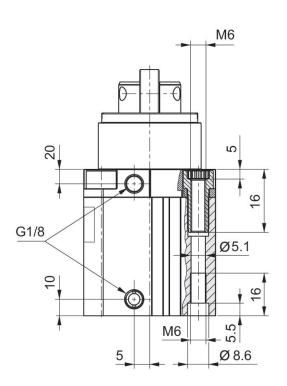
The oil content of compressed air must remain constant during the life cycle.

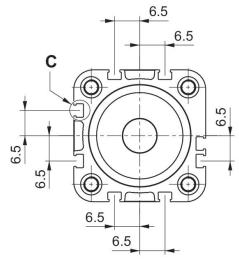
Use only the approved oils from AVENTICS. Further information can be found in the "Technical information" document (available in https://www.emerson.com/en-us/support).

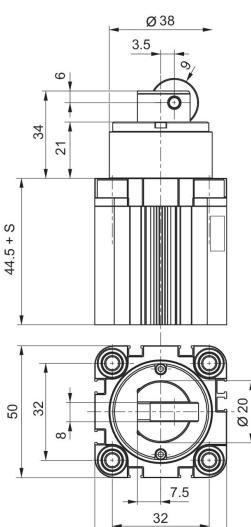


Dimensions in mm







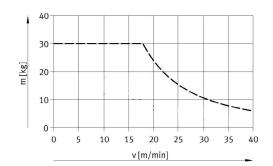




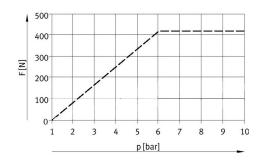


50

Maximum permissible moving mass depending on the impact speed Ø 32 mm Roller version



Max. permissible radial bearing load F during switching operation Ø 32 mm Roller version



Accessories overview

