
CERAM™

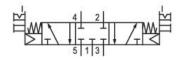
2023-10-25

• Qn max. 4300 l/min

AVENTICS Series CERAM Directional valves

ISO 5599-1, size 1- 4, Series CERAM™





Technical data Industry Activation Frame size Basic valve equipment Switching principle Valve function Actuating control Sealing principle Connection type

Standard compressed air connection Compressed air connection pilot exhaust

Nominal flow Qn

Min. working pressure Max. working pressure Min. control pressure Max. control pressure Industrial Electrically ISO 3 Basic valve without coil 5/3, closed center Closed Center Double Solenoid Ceramic Plate connection

according to ISO 5599-1 Base plate ISO 5599-1

4300 l/min

0 bar 10.3 bar 2.5 bar 10.3 bar



5/3-directional valve, Series CERAM[™], size 3

R432002453

Electrical connection type Electrical connection size Protection class according to NEMA	Plug EN 175301-803, form A NEMA 4			
Pilot	Internal			
Blocking principle	Single base plate principle			
Can be assembled into blocks	Can be assembled into blocks			
Valve plug connector	Without valve plug connector			
Standards	ISO 5599-1			
Min. ambient temperature	-15 °C			
Max. ambient temperature	66 °C			
Min. medium temperature	-15 °C			
Max. medium temperature	66 °C			
Medium	Compressed air			
Mounting screws	M8 with hexagon socket			
Mounting screw tightening torque	9.2 Nm			
Weight	2.01 kg			

Material

Housing material	Die-cast aluminum
Surface housing	painted gray
Part No.	R432002453

Technical information

The min. control pressure must be adhered to, since otherwise faulty switching and valve failure may result!

The pressure dew point must be at least 15 °C less than ambient and medium temperature and may not exceed 3 °C.

The oil content of compressed air must remain constant during the life cycle.

Use only the approved oils from AVENTICS. Further information can be found in the "Technical information" document (available in https://www.emerson.com/en-us/support).

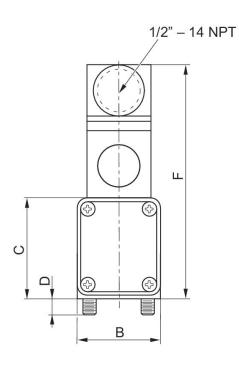


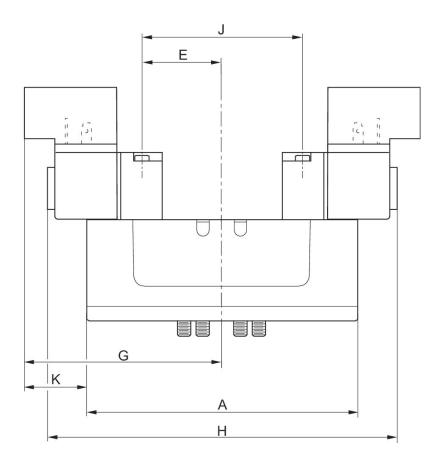
5/3-directional valve, Series CERAM[™], size 3

R432002453

2023-10-25

Dimensions in inches





Dimensions in inches

Part No.	А		С	D		F	G	н	J
R432006198	7.54	2.71	2.59	0.41	1.62	5.23	4.18	8.36	3.25
R432006199	7.54	2.71	2.59	0.41	1.62	5.23	4.18	8.36	3.25
R432030346	7.54	2.71	2.59	0.41	1.62	5.23	4.18	8.36	3.25
R432006196	7.54	2.71	2.59	0.41	1.62	5.23	4.18	8.36	3.25
R432006197	7.54	2.71	2.59	0.41	1.62	5.23	4.18	8.36	3.25
R432002453	7.54	2.71	2.59	0.41	1.62	5.23	4.18	8.36	3.25

Part No.	K
R432006198	1.05
R432006199	1.05
R432030346	1.05
R432006196	1.05
R432006197	1.05
R432002453	1.05

