
5/3-directional valve, Series CERAM™, size 3

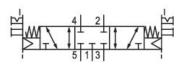
R432002451 2023-10-25

• Qn max. 4300 l/min

AVENTICS Series CERAM Directional valves

ISO 5599-1, size 1-4, Series CERAM™





Technical data

Industry Industrial
Activation Electrically
Frame size ISO 3

Basic valve equipment

Switching principle

Valve function

Actuating control

Basic valve without coil

5/3, closed center

Closed Center

Double Solenoid

Sealing principle Ceramic

Connection type Plate connection

Standard compressed air connection according to ISO 5599-1

Compressed air connection pilot exhaust Base plate ISO 5599-1

Nominal flow Qn 4300 I/min

Min. working pressure0 barMax. working pressure10.3 barMin. control pressure-0.8 barMax. control pressure10.3 bar

5/3-directional valve, Series CERAM™, size 3

CERAM™

R432002451 2023-10-25

66 °C

Electrical connection type Plug

Electrical connection size EN 175301-803, form A

Protection class according to NEMA NEMA 4

Pilot External

Blocking principle

Can be assembled into blocks

Valve plug connector

Single base plate principle

Can be assembled into blocks

Without valve plug connector

Standards ISO 5599-1
Min. ambient temperature -15 °C
Max. ambient temperature 66 °C
Min. medium temperature -15 °C

Medium Compressed air

Mounting screws M5 with hexagon socket

Mounting screw tightening torque 2.2 Nm Weight 2.01 kg

Material

Housing material Die-cast aluminum

Surface housing painted gray
Part No. R432002451

Technical information

Max. medium temperature

The min. control pressure must be adhered to, since otherwise faulty switching and valve failure may result!

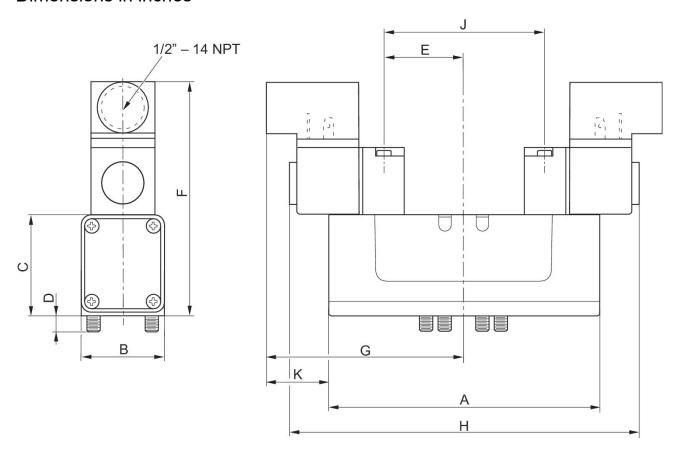
The pressure dew point must be at least 15 °C less than ambient and medium temperature and may not exceed 3 °C.

The oil content of compressed air must remain constant during the life cycle.

Use only the approved oils from AVENTICS. Further information can be found in the "Technical information" document (available in https://www.emerson.com/en-us/support).

R432002451 2023-10-25

Dimensions in inches



Dimensions in inches

Part No.	А	В	С	D	Е	F	G	Н	J
R432006198	7.54	2.71	2.59	0.41	1.62	5.23	4.18	8.36	3.25
R432006199	7.54	2.71	2.59	0.41	1.62	5.23	4.18	8.36	3.25
R432030346	7.54	2.71	2.59	0.41	1.62	5.23	4.18	8.36	3.25
R432006196	7.54	2.71	2.59	0.41	1.62	5.23	4.18	8.36	3.25
R432006197	7.54	2.71	2.59	0.41	1.62	5.23	4.18	8.36	3.25
R432002453	7.54	2.71	2.59	0.41	1.62	5.23	4.18	8.36	3.25

Part No.	K
R432006198	1.05
R432006199	1.05
R432030346	1.05
R432006196	1.05
R432006197	1.05
R432002453	1.05