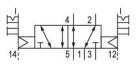
CERAM[™] 2023-10-25

• Qn max. 2400 l/min

AVENTICS Series CERAM Directional valves

ISO 5599-1, size 1- 4, Series CERAM™





Technical data Industry Activation Frame size Basic valve equipment Switching principle Actuating control Sealing principle Connection type Manual override

Standard compressed air connection Compressed air connection pilot exhaust

Nominal flow Qn

Min. working pressure Max. working pressure Min. control pressure Industrial Electrically ISO 2 Basic valve without coil 5/2, double solenoid Double Solenoid Ceramic Plate connection with detent without detent

according to ISO 5599-1 Base plate ISO 5599-1

2400 l/min

0 bar 10.3 bar 2 bar



5/2-directional valve, Series CERAM[™], size 2

R432002446

CERAM[™] 2023-10-25

Max. control pressure	10.3 bar
Protection class according to NEMA	NEMA 4
Pilot	External
Pilot valve width	30 mm CNOMO
Typ. switch-on time	41 ms
Typ. switch-off time	44 ms
Blocking principle	Single base plate principle
Can be assembled into blocks	Can be assembled into blocks
Valve plug connector	Without valve plug connector
Standards	ISO 5599-1
Min. ambient temperature	-15 °C
Max. ambient temperature	66 °C
Min. medium temperature	-15 °C
Max. medium temperature	66 °C
Medium	Compressed air
Mounting screws	M5 with hexagon socket
Mounting screw tightening torque	2.2 Nm
Weight	1.12 kg

Material

Housing material Surface housing Part No. Die-cast aluminum painted gray R432002446

Technical information

The min. control pressure must be adhered to, since otherwise faulty switching and valve failure may result!

The pressure dew point must be at least 15 °C less than ambient and medium temperature and may not exceed 3 °C.

The oil content of compressed air must remain constant during the life cycle.

Use only the approved oils from AVENTICS. Further information can be found in the "Technical information" document (available in https://www.emerson.com/en-us/support).

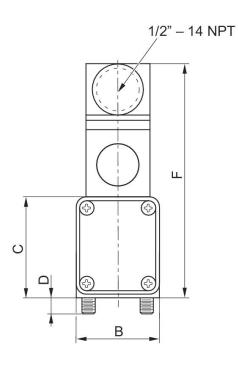


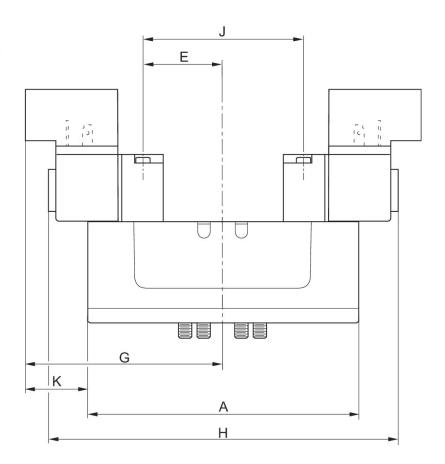
5/2-directional valve, Series CERAM[™], size 2

R432002446

2023-10-25

Dimensions in inches





Dimensions in inches

Part No.	А		С	D			G	н	J
R432006158	5.82	2.03	2.3	0.39	1.57	4.9	3.54	7.09	3.15
R432030350	5.82	2.03	2.3	0.39	1.57	4.9	3.54	7.09	3.15
R432006162	5.82	2.03	2.3	0.39	1.57	4.9	3.54	7.09	3.15
R432006156	5.82	2.03	2.3	0.39	1.57	4.9	3.54	7.09	3.15
R432006157	5.82	2.03	2.3	0.39	1.57	4.9	3.54	7.09	3.15
R432002449	5.82	2.03	2.3	0.39	1.57	4.9	3.54	7.09	3.15

Part No.	К
R432006158	0.92
R432030350	0.92
R432006162	0.92
R432006156	0.92
R432006157	0.92
R432002449	0.92

