2024-04-02

Series H-Controlair®



Technical data

Industry Industrial Type Version HC-2

OUT port – delivers increasing pressure when

lever is moved clockwise from "Off" (facing lever

side of valve).

Type Poppet valve

Actuating element Lever
Type HC-2-FX
Compressed air connection input 1/4 NPT
Compressed air connection output 1/4 NPT

Min. working pressure 0.1 bar Max. working pressure 14 bar Min. regulation range 0.1 bar 6.9 bar Max. regulation range -40 °C Min. ambient temperature 70 °C Max. ambient temperature Min. medium temperature -40 °C 70 °C Max. medium temperature

Medium Compressed air

Series H-Controlair®

R431002840

H-Controlair®

2024-04-02

Nominal flow Qn 900 I/min
Hysteresis < 0,1 bar
Weight 2.3 kg

Housing material Die-cast aluminum

Seal material Acrylonitrile butadiene rubber

Material pedal Die-cast aluminum

Part No. R431002840

Technical information

IN port = pressure supply

OUT port – delivers increasing pressure when lever is moved clockwise from "Off" (facing lever side of valve).

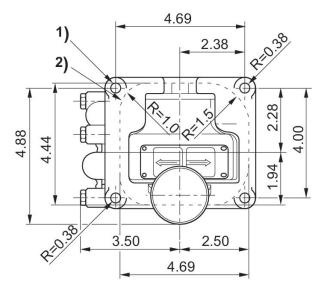
The min. control pressure must be adhered to, since otherwise faulty switching and valve failure may result!

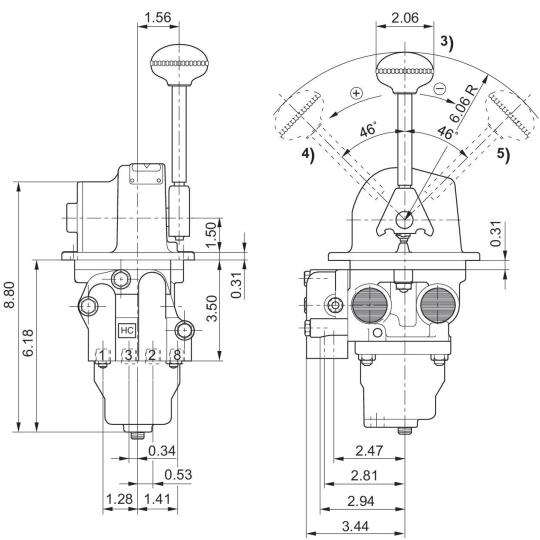
The pressure dew point must be at least 15 °C less than ambient and medium temperature and may not exceed 3 °C.

The oil content of compressed air must remain constant during the life cycle.

Use only the approved oils from AVENTICS. Further information can be found in the "Technical information" document (available in https://www.emerson.com/en-us/support).

Dimensions





¹⁾ Mounting hole Ø34 2) Air off position

3

Series H-Controlair®

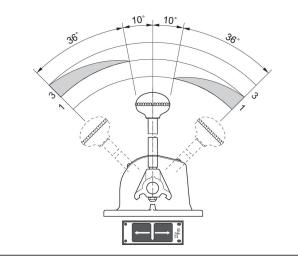
R431002840

Controlair®

2024-04-02

- 3) Handle position 4) Handle position 5) Exhaust opening

Function



Pressure vs. lever travel