R414011412

Series EV12

The AVENTICS EV18 high flow proportional pressure valves with digital control are highly efficient and ideal for pressure regulation requirements. It offers a small footprint and easy-to-use modular design. These high flow pressure regulators can be directly integrated on the Series AS air preparation unit, increasing efficiency with one compact and complete IIoT solution from one supplier, or they can be used as a standalone proportional pressure regulator with high flow capabilities.





Technical data

Type Pressure supply, right

Display: display

Control Externally piloted

Function Pressure-holding, output 10V constant to supply

0.12 bar

a set point potentiometer.

Air supply right

Min. regulation range 0 bar 10 bar Max. regulation range

0 bar Min. working pressure Max. working pressure 10 bar

Hysteresis

16500 I/min Nominal flow Qn

0°C Min. ambient temperature 50 °C Max. ambient temperature

Min. medium temperature 0°C

50 °C Max. medium temperature

Operational voltage DC 24 V Max. current consumption 220 mA

5% Permissible ripple

Max. particle size 50 µm

E/P pressure regulator, Series EV18

2024-02-20

R414011412

Min. oil content of compressed air 0 mg/m³
Max. oil content of compressed air 5 mg/m³
Frame size AS5

Type Poppet valve

Compressed air connection input G 1 Compressed air connection output G 1 M12 Electrical connection size Electrical connection number of poles 5-pin Electrical connection coding A-coded 4 ... 20 mA Actual output value Nominal input value 4 ... 20 mA Industry Industrial Weight 2.15 kg

Material

Housing material Polyamide

Seal material Nitrile butadiene rubber

Material base plate Aluminum
Part No. R414011412

Technical information

Power outage: maintain pressure

The min. control pressure must be adhered to, since otherwise faulty switching and valve failure may result!

The pressure dew point must be at least 15 °C less than ambient and medium temperature and may not exceed 3 °C.

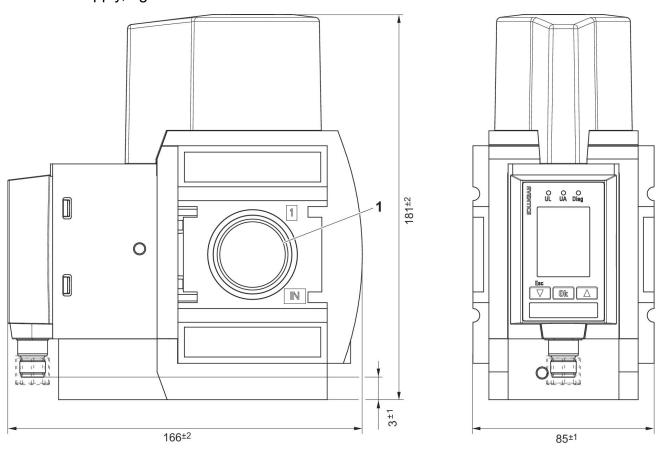
The oil content of compressed air must remain constant during the life cycle.

Use only the approved oils from AVENTICS. Further information can be found in the "Technical information" document (available in https://www.emerson.com/en-us/support).

Dimensions

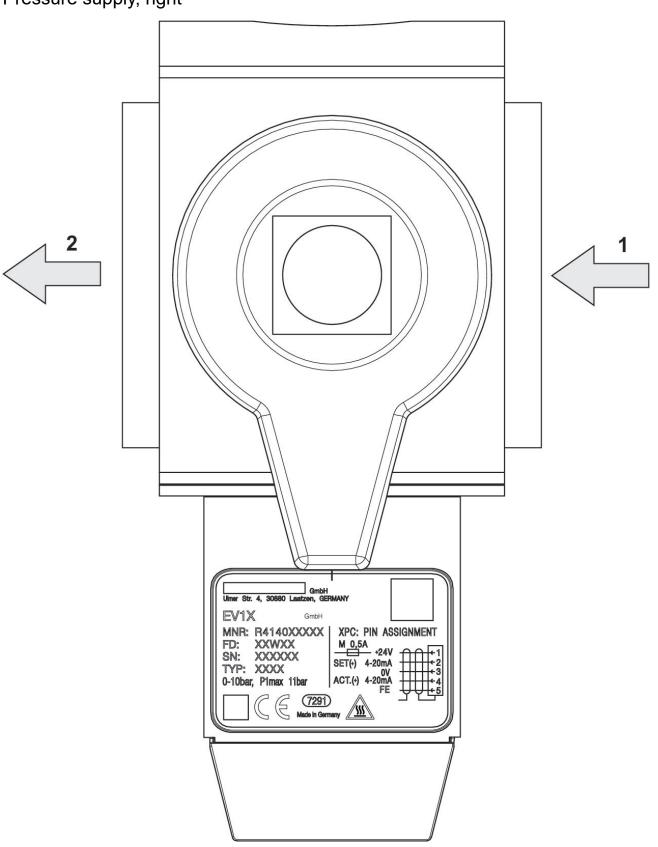
R414011412

Pressure supply, right

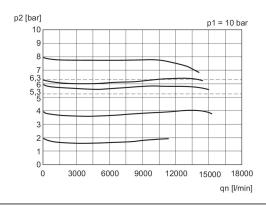


¹⁾ Connection thread

Pressure supply, right




Flow characteristic curve



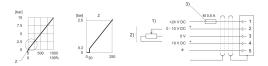
p1 = Working pressure p2 = Secondary pressure qn = Nominal flow

Characteristic curve and plug assignment for IO-Link version




- 1) power supply
- 2) C/Q Line (pin 4) Not connected (NC) (pin 2) are related to 0 V (pin 3).
- 3) The power supply must be protected by an external M 0.5 A fuse. Connect the plug via a shielded cable to ensure EMC.

Characteristic and pin assignment for voltage control with actual output value



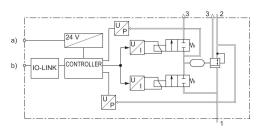
- 1) power supply
- 2) Actual value (pin 4) and nominal value (pin 2) are related to 0 V (pin 3). Nominal input value (R = 1 M Ω), actual output value: min. load resistance > 10 K Ω . If the power supply is switched off, the nominal input value is high-ohmic.
- 3) The power supply must be protected by an external M $0.5~\rm{A}$ fuse. Connect the plug via a shielded cable to ensure EMC.

Characteristic and pin assignment for current control with actual output value



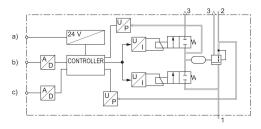
- 1) power supply
- 2) Actual value (pin 4) and nominal value (pin 2) are related to 0 V (pin 3). Nominal input value (ohmic load 100 $\Omega)$, actual output value: external ohmic load < 300 Ω . If the power supply is switched off, the nominal input value is high-ohmic.
- 3) The power supply must be protected by an external M 0.5 A fuse. Connect the plug via a shielded cable to ensure EMC.

Functional diagram IO-Link



- a) Supply Voltage
- b) C/Q Line

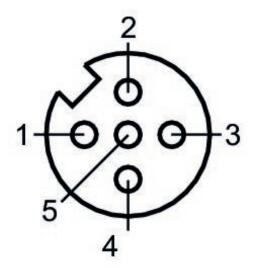
Functional diagram



- a) Voltage supply b) Nominal value
- c) Actual output value

R414011412

Plug assignment



- 1) 24 V DC 2) Nominal input value 3) GND 4) Actual output value 5) Ground