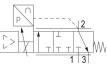
E/P pressure regulator, Series ED05 R414002004

Series ED05

The AVENTICS ED05 direct-acting pressure regulator ensures sensitive pressure control by combining digital control electronics with innovative proportional technology. The robust poppet valve technology, a large opening crosssection and the use of a soft-sealing valve seat make the valve highly resistant to contamination.





Technical data Control Control Function Actual output value Min. regulation range Max. regulation range Min. working pressure Max. working pressure Hysteresis Medium Nominal flow Qn Min. ambient temperature Max. ambient temperature Min. medium temperature Max. medium temperature Operational voltage DC Protection class Permissible ripple Max. particle size

Directly controlled Analog Air exhaust Analog 0 bar 6 bar 0 bar 11 bar < 0,06 bar Compressed air 1000 l/min 0°C 70 °C 0°C 70 °C 24 V IP65 5%



50 µm

E/P pressure regulator, Series ED05

R414002004

Series ED05 2024-04-30

Min. oil content of compressed air	0 mg/m³
Max. oil content of compressed air	1 mg/m³
Туре	Poppet valve
Mounting orientation	$\alpha = 0-90^{\circ} \beta = 0-90^{\circ}$
Certificates	CE declaration of conformity
Compressed air connection input	G 1/4
Compressed air connection output	G 1/4
Compressed air connection, exhaust	G 1/4
Electrical connection size	via signal connection
Signal connection	input and output
Signal connection	Plug
Signal connection	M12
Signal connection	5-pin
Actual output value	4 20 mA
Nominal input value	4 20 mA
Industry	Industrial
Weight	0.95 kg

Material

Housing material

Seal material Part No. Die-cast aluminum Steel, chrome-plated Hydrogenated acrylonitrile butadiene rubber R414002004

Technical information

With oil-free, dry air, other installation positions are possible on request.

The protection class is only ensured when the plug is mounted properly. For detailed information, see operating instructions.

The min. control pressure must be adhered to, since otherwise faulty switching and valve failure may result!

The pressure dew point must be at least 15 °C less than ambient and medium temperature and may not exceed 3 °C.

The oil content of compressed air must remain constant during the life cycle.

Use only the approved oils from AVENTICS. Further information can be found in the "Technical information" document (available in https://www.emerson.com/en-us/support).



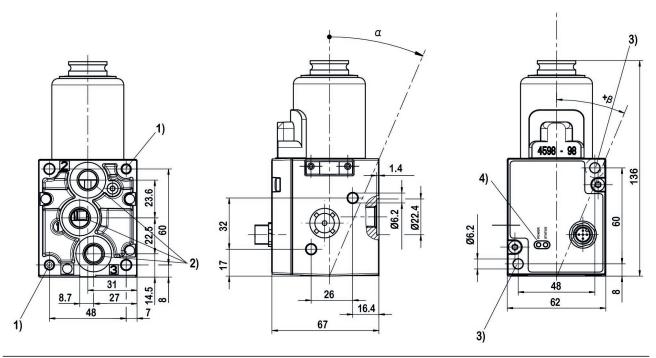
E/P pressure regulator, Series ED05

R414002004

Series **ED05**

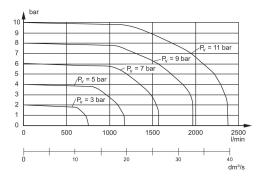
2024-04-30

Dimensions



1) Core hole 15 mm deep for self-tapping screws M6 2) Universal threaded connection, suitable for G1/4 according to ISO 228/1:2000 and 1/4-27 NPTF 3) Through hole

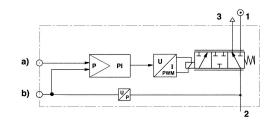
Flow diagram



Pv = Supply pressure

Connect the plug via a shielded cable to ensure EMC

Functional diagram



a) Nominal input value b) Actual output value The E/P pressure control valve modulates the pressure corresponding to an analog electrical nominal input value.

1) Operating pressure

2) Working pressure

3) Exhaust



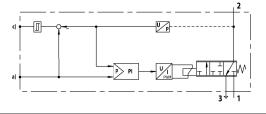
E/P pressure regulator, Series ED05

R414002004

Series **ED05**

2024-04-30

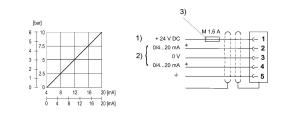
Functional diagram for switch output (acknowledge signal)



a) Nominal input value c) Switch output (acknowledge signal) The E/P pressure control valve modulates the pressure corresponding to an analog electrical nominal input value.

- 1) Operating pressure
 2) Working pressure
 3) Exhaust

Fig. 1 Characteristic and pin assignment for current control with actual output value



1) Operational voltage

2) Actual value (pin 4) and nominal value (pin 2) are related to 0 V (control voltage). Nominal input value current (ohmic load 100 Ω). Actual output value (max. total resistance of downstream devices < 300 Ω). 3) The operating voltage must be protected by an external M 1.6 A fuse. Connect plug 2 via a shielded cable to ensure EMC.

