R412028725

- Internal thread
- Stainless steel housing

AVENTICS Series PE7 Pressure sensors

The AVENTICS Series PE7 is a pressure sensor in stainless steel housing with shatterproof touch display. Impresses with its simple operation, great robustness and compact design.





Technical information

Industry Output signal

Туре

Type Operating pressure min Operating pressure max Protection against overpressure Switching logic Max. shock resistance Vibration resistance Precision (% of full scale value) Hysteresis Measurement Display Units displayed Industrial PNP, NPN, push-pull, 1x IO-Link 0 - 10 V DC, 4 - 20 mA electronic with sensor element based on piezo resistance -1 bar 1 bar 10 bar NO/NC (adjustable) 30 g 5 g (10 - 150 Hz) <± 0,5 % adjustable **Relative pressure** OLED bar psi kPa MPa mmHg



Pressure sensor, Series PE7

R412028725

PE7 2024-06-18

Compressed air connection Compressed air connection type Min. medium temperature Max. medium temperature Medium

Certificates

Electrical connection type Electrical connection size Electrical connection number of poles Electrical connection coding Min. ambient temperature Max. ambient temperature Max. oil content of compressed air Switching time Resetting point Switching point Quiescent current consumption Switching/reset delay Analog output linearity Protection class

Short circuit resistance Weight

Material

Housing material Seal material Part No. mmH₂O % G 1/4 Internal thread -25 °C 3° 08 Compressed air Neutral gases Hydraulic oil **Neutral liquids** CE declaration of conformity UKCA RoHS Conforms with REACH UL (Underwriters Laboratories) Plug M12x1 4-pin A-coded -25 °C 80 °C 40 mg/m³ < 3 ms adjustable adjustable <25 mA adjustable <± 0.5% of the final value IP65 IP67 **IP68** short circuit resistant

Stainless Steel Nitrile butadiene rubber R412028725

0.244 kg



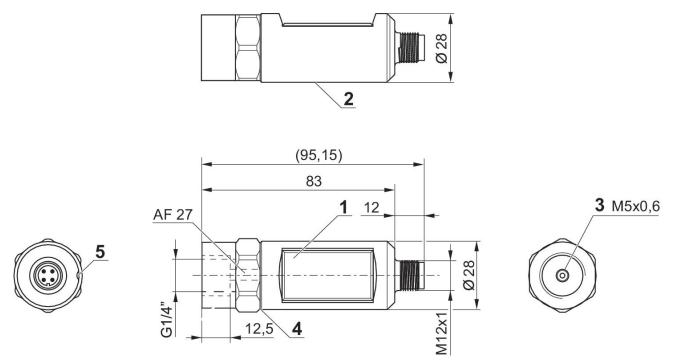
Technical information

The pressure dew point must be at least 15 °C less than ambient and medium temperature and may not exceed 3 °C.

The oil content of compressed air must remain constant during the life cycle.

Use only the approved oils from AVENTICS. Further information can be found in the "Technical information" document (available in https://www.emerson.com/en-us/support).

Dimensions in mm



1) OLED

2) Laser inscription on underside according to printing instructions

3) Flow control screw

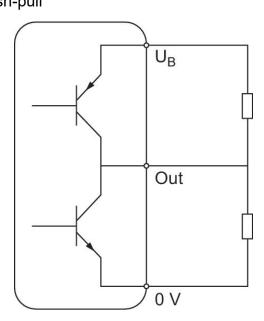
5) 1) Housing exhaust



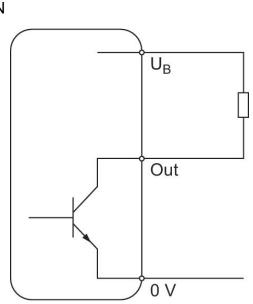
Pressure sensor, Series PE7

R412028725

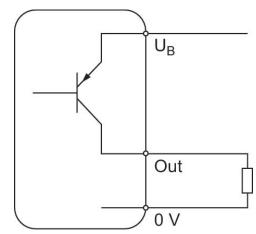
Operating mode Push-pull



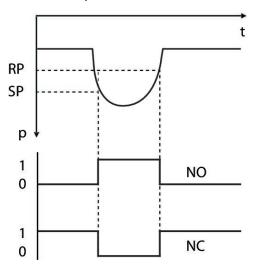
Operating mode NPN



Operating mode PNP



Hysteresis function: switching and resetting behavior dependent on pressure p and time t In case of underpressure

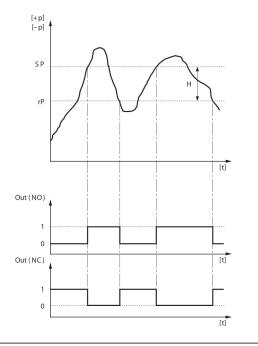




PE7

R412028725

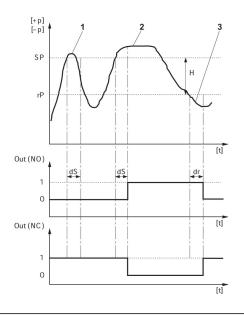
Hysteresis function: switching and resetting behavior dependent on pressure p and time t In case of overpressure



H: Hysteresis

SP = switching point RP = resetting point Out (NC): switch output, break contact Out (NO): switch output, make contact

Delayed hysteresis function: switching and resetting behavior depending on pressure p and time t



H: Hysteresis

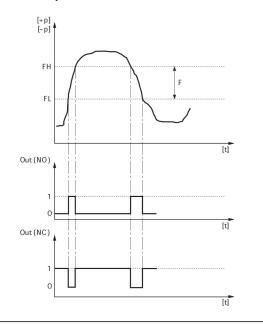
SP = switching point RP = resetting point Out (NC): switch output, break contact Out (NO): switch output, make contact

dS: switching delay dR = reset delay

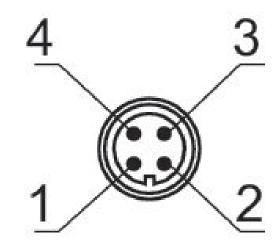
1) period of pressure over the switching point < dS: pressure sensor does not switch 2) Period of pressure over the switching point > dS: pressure sensor switches 3) Period of pressure under the resetting point > dR: pressure sensor switches



Window function: switching and resetting behavior depending on pressure p and time t



Pin assignments



1) +UB 2) OUT 2 3) 0 V DC 4) OUT 1 / IO-L

FH: pressure band, upper value

FL: pressure band, lower value

Out (NC): switch output, break contact Out (NO): switch output, make contact

