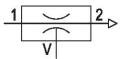
compact ejector, Series ECD-LV R412026116

Serie ECD-LV

The AVENTICS Series ECD is an all-inclusive solution that combines vacuum generators, pilot valves, filters, silencers and pressure switches. Simplify installation and optimize your energy footprint by opting for the air economizer function, and increase your degree of status monitoring with the condition monitoring function.





Technical data

Industry Industrial Activation Electrically

Note IO-Link (function) NC (break contact) Switching logic

with silencer with silencer

Nozzle Ø 2 mm electronic vacuum switch

Accessories with non-return valve

Min. working pressure 4 bar 7 bar Max. working pressure 5 bar Working pressure p.opt. 0°C Min. ambient temperature 50 °C Max. ambient temperature 0°C Min. medium temperature 50 °C Max. medium temperature

Medium Compressed air

0 mg/m³ Min. oil content of compressed air Max. oil content of compressed air 1 mg/m³ Max. particle size 5 µm

R412026116 2024-05-28

117 I/min Max. suction capacity Air consumption at p.opt. 207 I/min Max. vacuum level at p.opt 83 % Sound pressure level intake effect 76 dB Sound pressure level intake effect 80 dB Protection against overpressure (max.) 5 bar

compact ejector, Series ECD-LV

with air economizer with air economizer

release valve release valve **IP65**

Protection class according to EN 60529:2000,

without electrical connector

Duty cycle according to DIN VDE 0580 standard 100 % 24 V Operational voltage DC

Hysteresis adjustable Repeatability (% of full scale value) ± 1 %

Voltage tolerance DC - 5 % / +10 %

Switch output current 180 mA Power consumption solenoid valve 2.5 W Weight 0.56 kg Housing material Polyamide

Seal material Acrylonitrile butadiene rubber

Nozzle material Aluminum Silencer material Polyethylene Part No. R412026116

Technical information

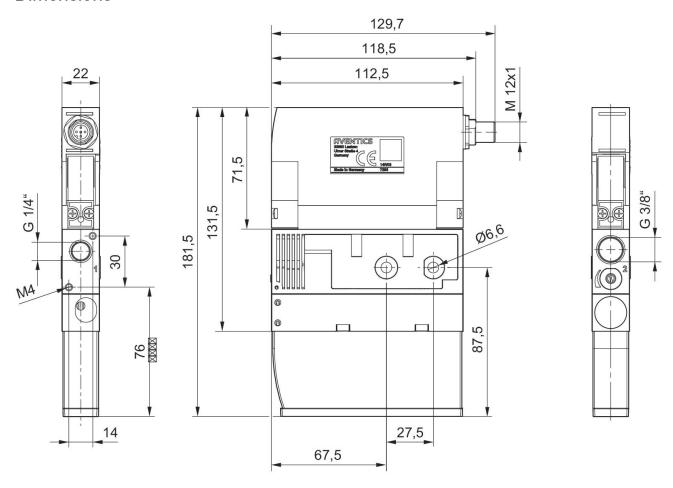
Note: All data refers to an ambient pressure of [[1,013] bar] and an ambient temperature of [[20]°C]. The pressure dew point must be at least 15 °C less than ambient and medium temperature and may not exceed 3 °C.

The oil content of compressed air must remain constant during the life cycle.

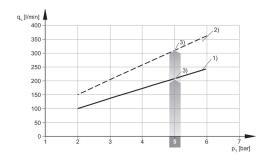
The IO-Link device description (IODD) for the ECD compact ejector is available for download in the Media Center.

R412026116 2024-05-28

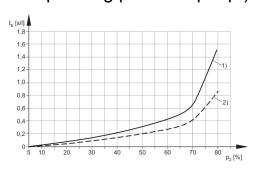
Dimensions



Air consumption qv depending on working pressure p1



1) Ø nozzle [[2.0] mm] 2) Ø nozzle [[2.5] mm] Evacuation time tE depending on vacuum p2 for 1 l volume (with optimal operating pressure p1opt)

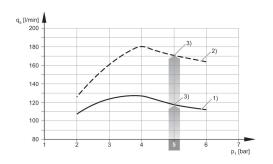


1) Ø nozzle [[2.0] mm] 2) Ø nozzle [[2.5] mm]

compact ejector, Series ECD-LV

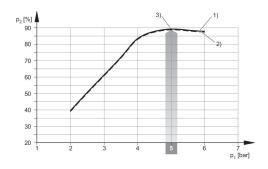
R412026116 2024-05-28

Suction capacity qs depending on working pressure p1



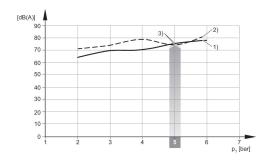
- 1) Ø nozzle [[2.0] mm]
- 2) Ø nozzle [[2.5] mm]
- 3) optimum working pressure

Vacuum p2 depending on working pressure p1



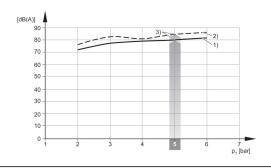
- 1) Ø nozzle [[2.0] mm]
- 2) Ø nozzle [[2.5] mm]
- 3) optimum working pressure

Noise level, suctioned



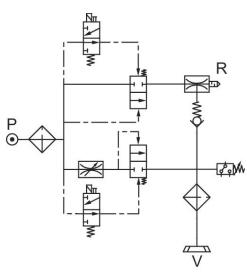
- 1) Ø nozzle [[2.0] mm]
- 2) Ø nozzle [[2.5] mm]
- 3) optimum working pressure

Noise level at free suctioning



- 1) Ø nozzle [[2.0] mm]
- 2) Ø nozzle [[2.5] mm]
- 3) optimum working pressure

Circuit diagram ECD-LV-...NC



Circuit diagram ECD-LV-...NO

