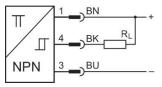
Sensor, Series ST6

R412022852

General series information AVENTICS Series ST6 Magnetic proximity sensors

■ The AVENTICS Series ST6 sensors are suitable for mounting in the 6 mm Tslot as well as sensor mounting to the cylinder. They are suited for mounting to all AVENTICS round cylinders, tie rod cylinders, and profile cylinders. With their optimized, compact shape, the sensors can be flush-fit into existing slots and integrated into any machine environment, even with sensor mounting. Retaining ribs on the side of the sensor enable simple mounting, including in hard-to-reach locations or for overhead assembly. The durable mounting screw holds the sensor in the desired position and can withstand shocks or vibrations.





Technical data

Industry Industrial

Direct mounting for series PRA
PRE
CCI
KPZ

SSI GPC CVI

Indirect mounting for series TRB

CCL-IS MNI CSL-RD RPC ICS-D2 ICM KHZ

TRR



Hysteresis

Slot width 6 mm T-slot
Cable with cable
Type of contact NPN
Nominal current, actuated state < 30 mA
Quiescent current (without load) < 8 mA

Switching capacity Reed, 3-pin: max. 6 W

Certificates CE declaration of conformity

cULus RoHS

≥ 0,2 mT

UL (Underwriters Laboratories)

Protection class IP69

IP67

Min. ambient temperature -30 °C Max. ambient temperature 80 °C Voltage drop U at Imax ≤ 2,5 V DC switching current, max. 0.13 A Max. switching frequency 1000 Hz Switching point precision ±0,1 mT

Switching logic NO (make contact)

LED status display

Electrical connection 2, type

Electrical connection 2, thread size

Electrical connection 2, number of poles

Operating voltage DC, min.

Operating voltage DC, max.

Yellow

Plug

M8x1

10 V DC

Operating voltage DC, max.

Short circuit resistance short circuit resistant

Protected against polarity reversal

Shock resistance 30 g / 11 ms Vibration resistance 10 - 55 Hz, 1 mm

Cable length L 0.3 m

Material

Housing material Polyamide

Material cable sheath Polyurethane

Material locking screw Stainless Steel

Part No. R412022852



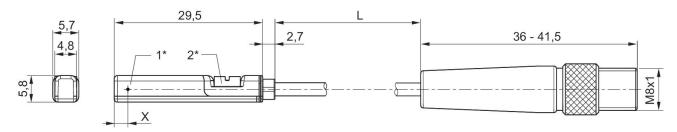
Technical information

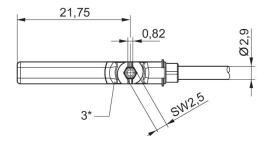
The pressure dew point must be at least 15 °C less than ambient and medium temperature and may not exceed 3 °C.

The oil content of compressed air must remain constant during the life cycle.

Use only the approved oils from AVENTICS. Further information can be found in the "Technical information" document (available in https://www.emerson.com/en-us/support).

Dimensions





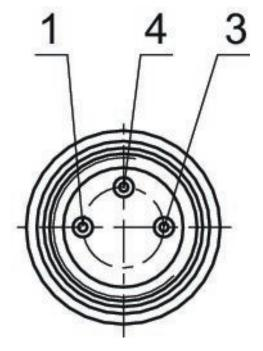
1* = switching point 2* = locking screw 3* = LED window, transparent

L = cable length

X = electronic: 11,6 mm, Reed: 8,3 mm



Pin assignment M8x1 (3-pin)



Pin assignments

| 0 | | |
|---|-----|------------|
| | Pin | Allocation |
| | 1 | (+) |
| | 3 | (-) |
| | 4 | (OUT) |

