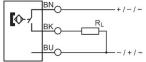
2023-10-25

# **AVENTICS Series ST4 Magnetic** proximity sensors

The AVENTICS Series ST4 sensors can be integrated with all AVENTICS pneumatic actuators and are ideal for small handling. The Series ST4 can be assembled quickly and easily with just a quarter turn of the combination screw.





#### Technical data

Industry Industrial

Direct mounting for series PRA

SSI GSU RTC CKP GSP MSC

MSC MSN RCM CVI

Indirect mounting for series MNI

CSL-RD ICM

Slot width 4 mm C-slot
Cable with cable
Type of contact Reed

Switching capacity 3 W / 3 VA

Certificates UL (Underwriters Laboratories)

cULus RoHS

Protection class IP65



### Sensor, Series ST4

R412019682

Sensors, Series ST4

2023-10-25

	IP67
Min. ambient temperature	-30 °C
Max. ambient temperature	80 °C
Voltage drop U at Imax	≤ 0,5 V
Max. DC switching current	0.13 A
Max. AC switching current	0.13 A
Switching point precision	±0,1 mT

Switching logic NO (make contact)

Display LED
LED status display Yellow
Electrical connection 2, type Plug
Electrical connection 2, thread size M8
Electrical connection 2, number of poles 3-pin
Min. operating voltage DC 5 V DC
Max. operating voltage DC 30 V DC

Short circuit resistance Protected against polarity reversal

Shock resistance 30 g / 11 ms
Vibration resistance 10 - 55 Hz, 1 mm

Cable length L 0.3 m

Mounting screw Combination: slotted and hexagon socket

#### Material

Housing material Polyamide fiber-glass reinforced

Material cable sheath Polyurethane Part No. R412019682

#### Technical information

The max. switching capacity must not be exceeded.

The pressure dew point must be at least 15 °C less than ambient and medium temperature and may not exceed 3 °C.

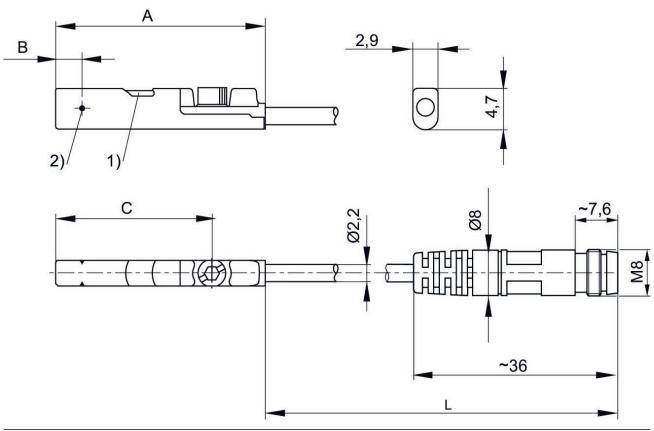
The oil content of compressed air must remain constant during the life cycle.

Use only the approved oils from AVENTICS. Further information can be found in the "Technical information" document (available in https://www.emerson.com/en-us/support).

R412019682

2023-10-25

### **Dimensions**

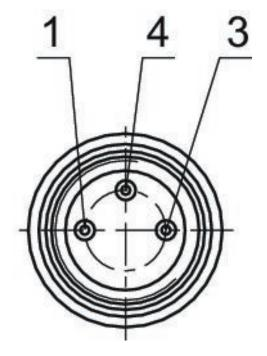


<sup>1)</sup> LED 2) Switching point L = cable length

Part No.	А		С
R412019682	26.3	6.3	20.3
R412019683	23.7	2.8	17.7
R412019694	23.7	2.8	17.7

2023-10-25

## Pin assignment M8x1 (3-pin)



### Pin assignments

_	
Pin	Allocation
1	(+)
3	(-)
4	(OUT)