Bus coupler, series AES

R412018225

AVENTICS Series AES Field bus modules

The AVENTICS Series AES fieldbus connection can be integrated into all AVENTICS fieldbus-compatible valve systems or can also be configured as a stand-alone solution. AES connects your AVENTICS valve system to all relevant fieldbus protocols and offers the integration of I/O-modules and enables optimized decentralized wiring of sensors. The integration of the Digital Twin enables users to be IIoT ready and use the AES to solve their interoperability challenges. 2023-08-31



Technical data
Industry
Version
Note
Fieldbus protocol
E/A capable
Number of I/O connections
Power plug IN type
Power plug IN size
Power plug IN number of pole
Power plug IN coding
Fieldbus design
Min. ambient temperature
Max. ambient temperature
Number of solenoid coils max.
Max. number of valve positions
Operational voltage electronics
Electronics voltage tolerance
Current consumption electronics
Operating voltage, actuators

Industrial Bus coupler Do not use in new constructions! EtherCAT connection with I/O 512 inputs / 512 outputs Plug M12x1 4-pin A-coded D-design -10 °C 60 °C 128 64 24 V DC -25% / +25% 0.1 A 24 V DC



Bus coupler, series AES R412018225		AVENTICS Series AES Field bus modules
Total output for valves	4 A	
Protection class	- IP65	2023-08-31
Cycle time at 256 bits	< 1 ms	
Logic/actuator voltage	Galvanically isolated	
Diagnosis	System error Undervoltage	
I/O module extension max.	10	
Generic emission standard in accordance with norm	EN 61000-6-4	
Generic immunity standard in accordance with norm	EN 61000-6-2	
Communication port Type	Socket	
Communication port, Thread size	M12x1	
Communication port, Number of poles	4-pin	

D-coded Socket

M12x1

D-coded 0.175 kg

4-pin

Material	
Housing material	Polyamide fiber-glass reinforced
Part No.	R412018225

Technical information

Communication port, Coding

Communication port 2 Communication port 2

Communication port 2

Communication port 2

Weight

You will find assignment schemes for the product in the operating instructions, or contact the nearest AVENTICS sales office.

Voltage and short-circuit monitoring per LED.

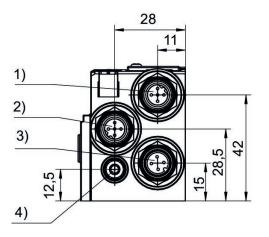
During cyclical data transfer, the bus coupler can send 512 bits of input data to the controller and receive 512 bits of output data from the controller.

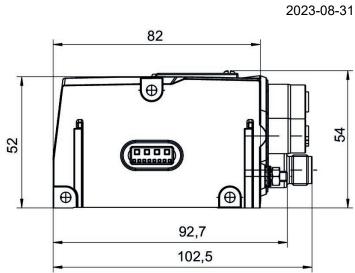
Scope of delivery: Incl. mounting screws 3x

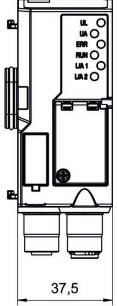
Bus coupler, series AES

R412018225

Dimensions







1) Fieldbus connection 2) Fieldbus connection 3) Power supply 4) Functional ground



AVENTICS Series AES Field bus modules