Bus coupler, series AES

R412018222

AVENTICS Series AES Field bus modules

2023-08-31

AVENTICS Series AES Field bus modules

The AVENTICS Series AES fieldbus connection can be integrated into all AVENTICS fieldbus-compatible valve systems or can also be configured as a stand-alone solution. AES connects your AVENTICS valve system to all relevant fieldbus protocols and offers the integration of I/O-modules and enables optimized decentralized wiring of sensors. The integration of the Digital Twin enables users to be IIoT ready and use the AES to solve their interoperability challenges.



Technical data

Industry Industrial Version Bus coupler

Note Do not use in new constructions!

EtherNet/IP Fieldbus protocol

E/A capable connection with I/O

Number of I/O connections 512 inputs / 512 outputs

Power plug IN type Plug Power plug IN size M12x1 Power plug IN number of pole 4-pin Power plug IN coding A-coded

Fieldbus design D-design Min. ambient temperature -10 °C

Max. ambient temperature 60 °C Number of solenoid coils max. 128 Max. number of valve positions 64

Operational voltage electronics 24 V DC -25% / +25% Electronics voltage tolerance

Current consumption electronics 0.1 A Operating voltage, actuators 24 V DC

Bus coupler, series AES

R412018222

AVENTICS Series AES Field bus modules

Total output for valves 4 A

Protection class IP65 2023-08-31

Cycle time at 256 bits < 1 ms

Logic/actuator voltage Galvanically isolated

Diagnosis System error Undervoltage

...

I/O module extension max. 10

Generic emission standard in accordance with EN 61000-6-4

norm

Generic immunity standard in accordance with EN 61000-6-2

norm

Communication port Type Socket Communication port, Thread size M12x1 Communication port, Number of poles 4-pin Communication port, Coding D-coded Communication port 2 Socket Communication port 2 M12x1 Communication port 2 4-pin Communication port 2 D-coded 0.175 kg Weight

Material

Housing material Polyamide fiber-glass reinforced

Part No. R412018222

Technical information

You will find assignment schemes for the product in the operating instructions, or contact the nearest AVENTICS sales office.

Voltage and short-circuit monitoring per LED.

During cyclical data transfer, the bus coupler can send 512 bits of input data to the controller and receive 512 bits of output data from the controller.

Scope of delivery: Incl. mounting screws 3x

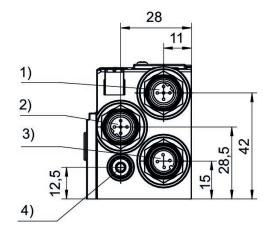
Bus coupler, series AES

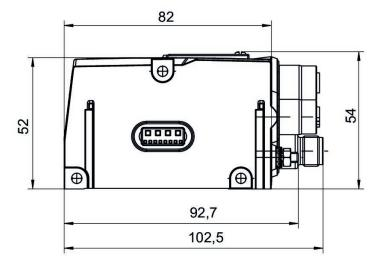
R412018222

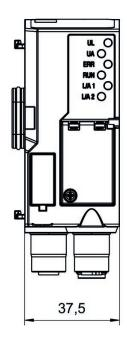
AVENTICS Series AES Field bus modules

Dimensions

2023-08-31







¹⁾ Fieldbus connection 2) Fieldbus connection 3) Power supply 4) Functional ground