R412014868 2024-01-22

AVENTICS Series NCT Non-contact transport system

AVENTICS Series NCT non-contact transport systems make for a unique gripping experience: The floating suction pads in the NCT Series are masterful in sensitively handling delicate surfaces and difficult-to-grasp materials in a virtually non-contact and extremely gentle process. Handling with NCT is even possible with a large degree of perforation, contaminated, wet, and dusty surfaces, or soft materials.





Technical data

Industry Industrial

Compressed air connection M5
Lifting force at [[5] bar] 5.5 N
Diameter 40 mm

Lubricant class suitable for use in food processing

Type Bernoulli principle

Air consumption at [[5] bar] 150 l/min
Min. working pressure 1 bar
Max. working pressure 7 bar
Min. ambient temperature 5 °C
Max. ambient temperature 60 °C

Medium Compressed air

Min. oil content of compressed air 0 mg/m³
Max. particle size 40 μm

Housing material Polyetheretherketone Material stop Silicone caoutchouc

Nozzle material Stainless Steel

Material blanking screw Polyetheretherketone Seal material Fluorocaoutchouc

series NCT

R412014868 2024-01-22

Weight 0.03 kg

Part No. R412014868

Technical information

The pressure dew point must be at least 15 °C less than ambient and medium temperature and may not exceed 3 °C.

Notice: This product may only be operated with oil-free, dry compressed air.

Note: The product is FDA-compliant.

Highly resistant against diverse chemicals used in the food industry.

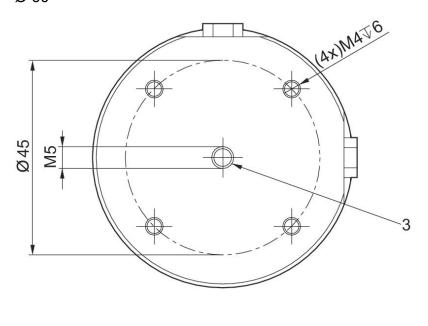
Suitable for all conventional CIP (Cleaning-In-Place) and SIP (Sterilization-In-Place) processes.

Hygienic product design enables quick and easy cleaning.

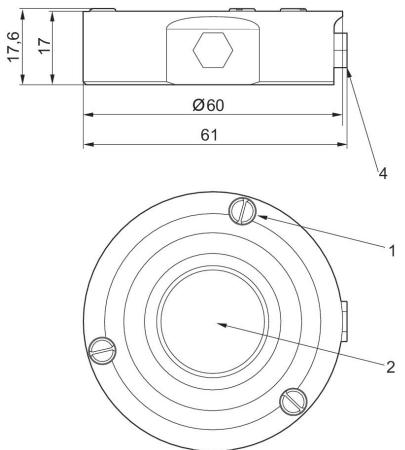
Product with laser-etched label.

R412014868

Ø 60



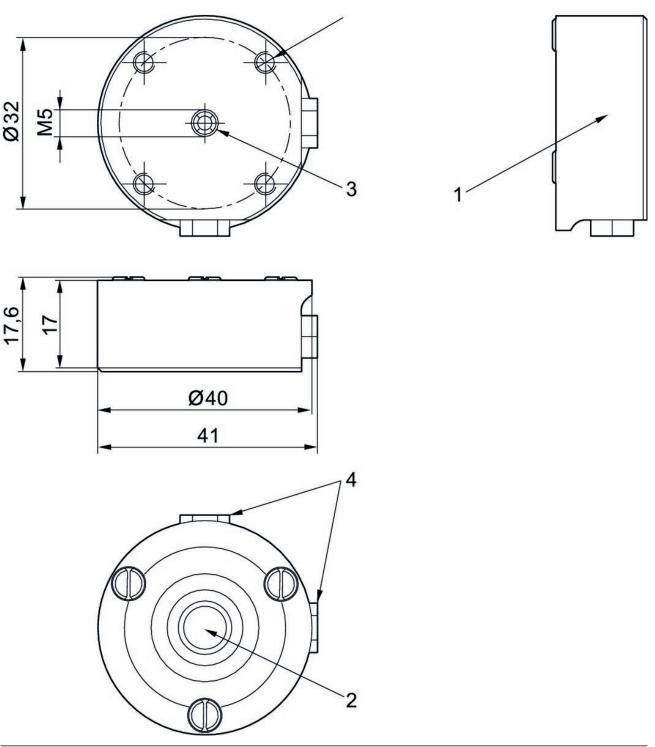






R412014868 2024-01-22

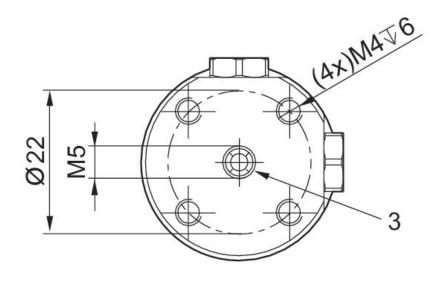
Ø 40

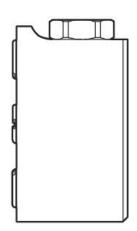


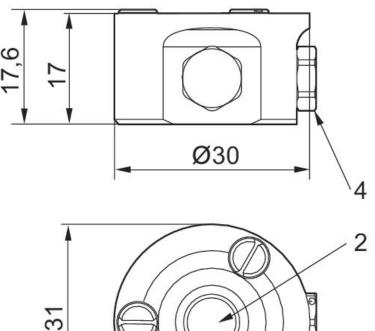
1) Stop 2) Nozzle 3) Compressed air connection 4) Alternative compressed air connection with blanking screw

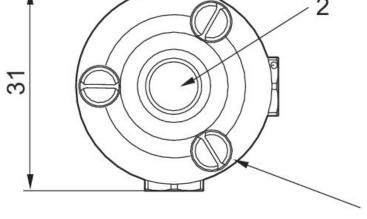
R412014868

Ø 30





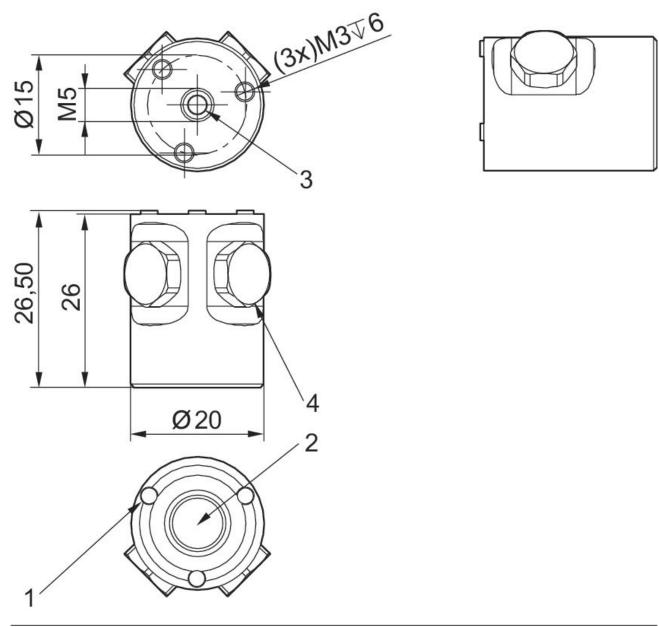




1) Stop 2) Nozzle 3) Compressed air connection 4) Alternative compressed air connection with blanking screw

R412014868 2024-01-22

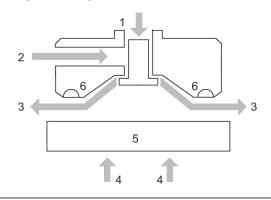
Ø 20



1) Stop 2) Nozzle 3) Compressed air connection 4) Alternative compressed air connection with blanking screw

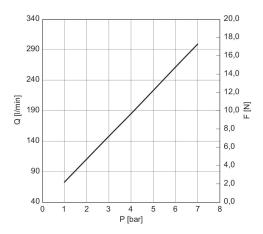
R412014868 2024-01-22

Principle of operation

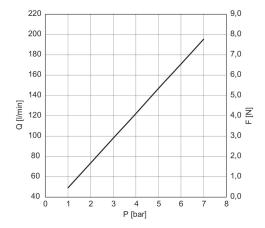


1) Compressed air connection 2) Alternative compressed air connection 3) Air flow 4) Lifting force 5) Object 6) Stop

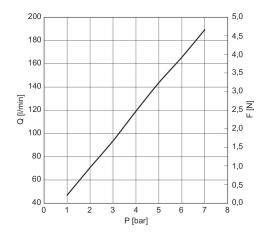
Lifting force F and air consumption Q depending on working pressure p Ø 60



Lifting force F and air consumption Q depending on working pressure p Ø 40



Lifting force F and air consumption Q depending on working pressure p Ø 30



R412014868 2024-01-22

Lifting force F and air consumption Q depending on working pressure p Ø 20

