Pre-filter, Series AS1-FLP R412014609

General series information Series AS1

The AVENTICS Series AS1 is a modular, versatile maintenance unit for universal application. This Series offers compact dimensions, is highly efficient, lightweight and easy-to-use. The AVENTICS Series AS guarantees reliability, safety, and efficiency with a simplified assembly and maintenance efforts.



Technical data

Industry Parts Reservoir Port Filter porosity Nominal flow Qn Condensate drain Working pressure min. Working pressure max Min. ambient temperature Max. ambient temperature Medium

Air supply

Industrial Pre-filter reservoir, polycarbonate, without protective guard G 1/4 0.3 µm 350 l/min fully automatic, closed without pressure 1.5 bar 12 bar -10 °C 50 °C Compressed air Neutral gases left



Max. achievable compressed air class acc. to ISO 8573-1:2010	2:-:3
Filter reservoir volume	12 cm ³
Filter element	exchangeable
Weight	0.187 kg
Mounting orientation	vertical
Туре	Can be assembled into blocks

Material

Housing material	Polyamide
Material front plate	Acrylonitrile butadiene styrene
Seal material	Acrylonitrile butadiene rubber
Material reservoir	Polycarbonate
Material filter insert	Impregnated paper
Part No.	R412014609

Technical information

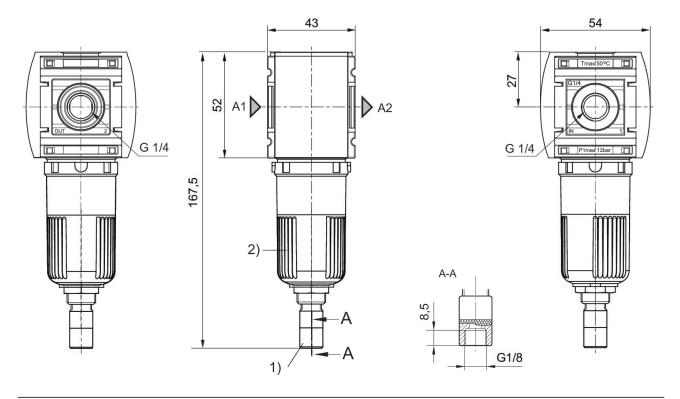
The pressure dew point must be at least 15 °C less than ambient and medium temperature and may not exceed 3 °C.

Note: Polycarbonate reservoirs are susceptible to solvents, supplementary information can be found at "Customer information".

Nominal flow Qn with secondary pressure $p^2 = 6$ bar at $\Delta p = 0,1$ bar

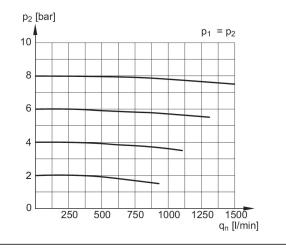


Dimensions in mm



1) Fully automatic condensate drain 2) Reservoir: polycarbonate

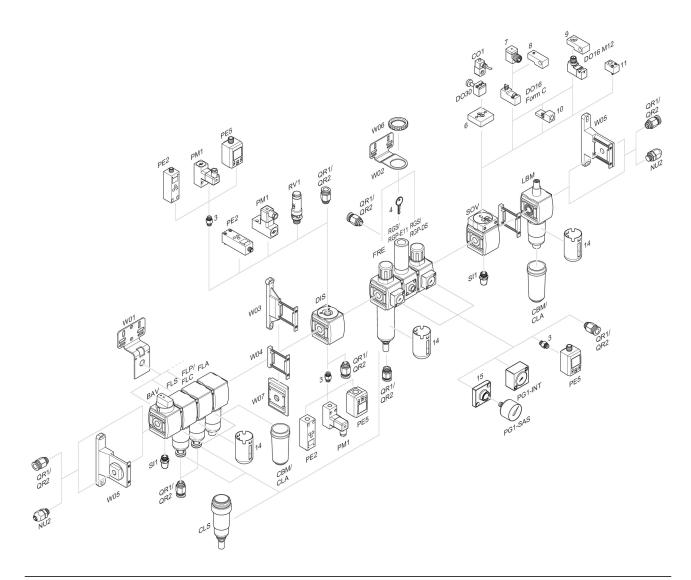
Flow rate characteristic, p2 = 0,05 - 7 bar



p1 = Working pressure p2 = Secondary pressure qn = Nominal flow



Accessories overview



3 = Double nipple 4 = Key for E11 locking 6 = Transition plate DO30 7 = Adapter, Series CON-VP 8 = Mounting aid DO16, form C 9 = Mounting aid DO16, M12 10 = Adapter for external pilot air 11 = Adapter pneumatic operation 14 = Protective guard 15 = Transition plate for assembling a pressure gauge with connection thread G 1/8

