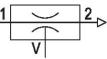
## compact ejector, Series ECD-IV R412010615

#### Serie ECD-IV

The AVENTICS Series ECD is an all-inclusive solution that combines vacuum generators, pilot valves, filters, silencers and pressure switches. Simplify installation and optimize your energy footprint by opting for the air economizer function, and increase your degree of status monitoring with the condition monitoring function.





**Technical data** Industry Activation Note Switching logic with silencer Nozzle Ø vacuum switch Accessories Min. working pressure Max. working pressure Working pressure p.opt. Min. ambient temperature Max. ambient temperature Min. medium temperature Max. medium temperature Medium Min. oil content of compressed air Max. oil content of compressed air Max. particle size

Industrial Electrically IO-Link (function) NO (make contact) with silencer 1.5 mm electronic with non-return valve 2 bar 6 bar 4 bar 0°C 50 °C 0°C 50 °C Compressed air 0 mg/m<sup>3</sup> 1 mg/m<sup>3</sup> 5 µm



# compact ejector, Series ECD-IV

R412010615

Max. suction capacity	64.3 l/min
Air consumption at p.opt.	98.9 l/min
Max. vacuum level at p.opt	81.5 %
Sound pressure level intake effect	68 dB
Sound pressure level intake effect	79 dB
Protection against overpressure (max.)	5 bar
release valve	release valve
Protection class according to EN 60529:2000, without electrical connector	IP65
Duty cycle according to DIN VDE 0580 standard	100 %
Operational voltage DC	24 V
Hysteresis	adjustable
Hysteresis Repeatability (% of full scale value)	adjustable ± 1 %
-	•
Repeatability (% of full scale value)	±1%
Repeatability (% of full scale value) Voltage tolerance DC	± 1 % -20 % / +10 %
Repeatability (% of full scale value) Voltage tolerance DC Switch output current	± 1 % -20 % / +10 % 180 mA
Repeatability (% of full scale value) Voltage tolerance DC Switch output current Power consumption solenoid valve	± 1 % -20 % / +10 % 180 mA 1.3 W
Repeatability (% of full scale value) Voltage tolerance DC Switch output current Power consumption solenoid valve Weight	± 1 % -20 % / +10 % 180 mA 1.3 W 0.195 kg
Repeatability (% of full scale value) Voltage tolerance DC Switch output current Power consumption solenoid valve Weight Housing material	± 1 % -20 % / +10 % 180 mA 1.3 W 0.195 kg Polyamide
Repeatability (% of full scale value) Voltage tolerance DC Switch output current Power consumption solenoid valve Weight Housing material Seal material	± 1 % -20 % / +10 % 180 mA 1.3 W 0.195 kg Polyamide Acrylonitrile butadiene rubber
Repeatability (% of full scale value) Voltage tolerance DC Switch output current Power consumption solenoid valve Weight Housing material Seal material Nozzle material	± 1 % -20 % / +10 % 180 mA 1.3 W 0.195 kg Polyamide Acrylonitrile butadiene rubber Brass

### **Technical information**

Note: All data refers to an ambient pressure of [[1,013] bar] and an ambient temperature of [[20]°C]. The pressure dew point must be at least 15 °C less than ambient and medium temperature and may not exceed 3 °C.

The oil content of compressed air must remain constant during the life cycle.

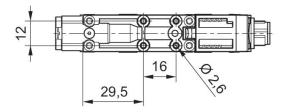
The IO-Link device description (IODD) for the ECD compact ejector is available for download in the Media Center.

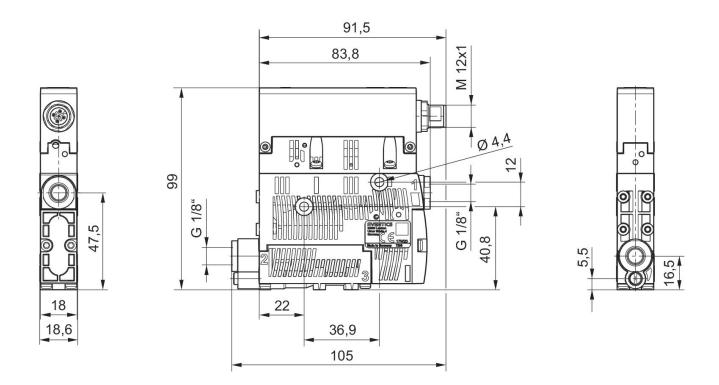


# compact ejector, Series ECD-IV

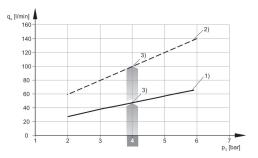
R412010615

### **Dimensions**





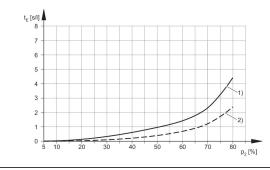
## Air consumption qv depending on working pressure p1



1) Ø nozzle [[1.0] mm]

2) Ø nozzle [[1.5] mm]3) optimum working pressure

Evacuation time tE depending on vacuum p2 for 1 l volume (with optimal operating pressure p1opt)



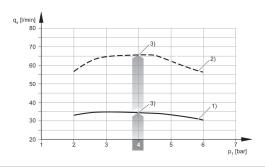
1) Ø nozzle [[1.0] mm] 2) Ø nozzle [[1.5] mm]



# compact ejector, Series ECD-IV

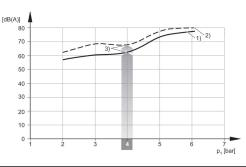
R412010615

# Suction capacity qs depending on working pressure p1



1) Ø nozzle [[1.0] mm]
2) Ø nozzle [[1.5] mm]
3) optimum working pressure

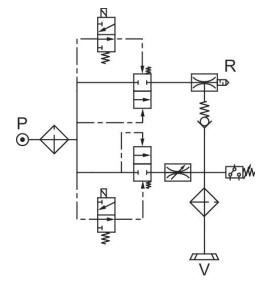
### Noise level, suctioned



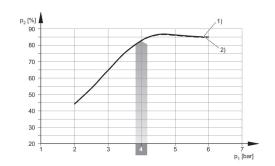
1) Ø nozzle [[1.0] mm] 2) Ø nozzle [[1.5] mm]

3) optimum working pressure

#### Circuit diagram ECD-IV-...NC

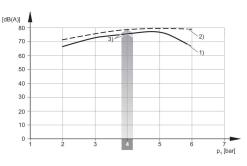


# Vacuum p2 depending on working pressure p1



1) Ø nozzle [[1.0] mm] 2) Ø nozzle [[1.5] mm]

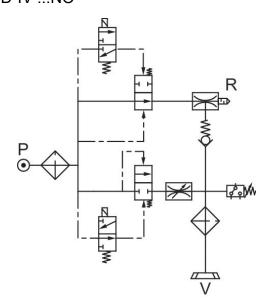
### Noise level at free suctioning



1) Ø nozzle [[1.0] mm] 2) Ø nozzle [[1.5] mm]

3) optimum working pressure

#### Circuit diagram ECD-IV-...NO



Δ