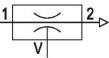
Serie ECD-SV

The AVENTICS Series ECD is an all-inclusive solution that combines vacuum generators, pilot valves, filters, silencers and pressure switches. Simplify installation and optimize your energy footprint by opting for the air economizer function, and increase your degree of status monitoring with the condition monitoring function.





Technical data Industry Activation Switching logic with silencer Nozzle Ø vacuum switch Accessories Min. working pressure Max. working pressure Working pressure p.opt. Min. ambient temperature Max. ambient temperature Min. medium temperature Max. medium temperature Medium Min. oil content of compressed air Max. oil content of compressed air Max. particle size Max. suction capacity

Industrial Electrically NC (break contact) with silencer 1 mm electronic with non-return valve 2 bar 6 bar 4 bar 0°C 50 °C 0°C 50 °C Compressed air 0 mg/m³ 1 mg/m³ 5 µm 35.4 l/min



compact ejector, Series ECD-SV

R412010608

Air consumption at p.opt.	46.2 l/min
Max. vacuum level at p.opt	81.5 %
Sound pressure level intake effect	63 dB
Sound pressure level intake effect	76 dB
Protection against overpressure (max.)	5 bar
with air economizer	with air economizer
release valve	release valve
Protection class according to EN 60529:2000, without electrical connector	IP65
Duty cycle according to DIN VDE 0580 standard	100 %
Operational voltage DC	24 V
Hysteresis	adjustable
Repeatability (% of full scale value)	±1%
Voltage tolerance DC	-20 % / +10 %
Switch output current	125 mA
Power consumption solenoid valve	1.3 W
Weight	0.195 kg
Housing material	Polyamide
Seal material	Acrylonitrile butadiene rubber
Nozzle material	Brass
Silencer material	Polyethylene
Silencer material Part No.	Polyethylene R412010608

Technical information

Note: All data refers to an ambient pressure of [[1,013] bar] and an ambient temperature of [[20]°C]. The pressure dew point must be at least 15 °C less than ambient and medium temperature and may not exceed 3 °C.

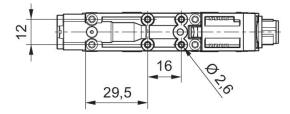
The oil content of compressed air must remain constant during the life cycle.

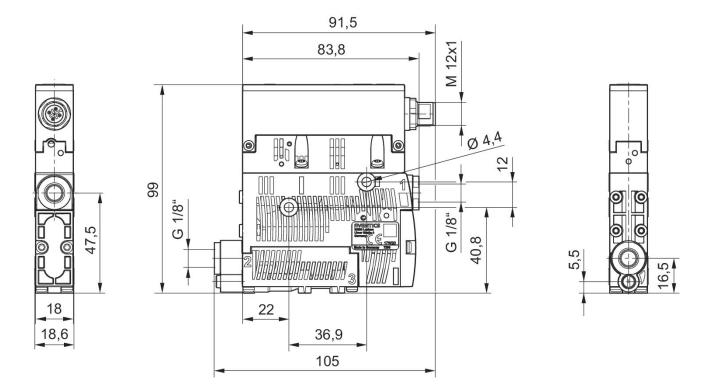


compact ejector, Series ECD-SV

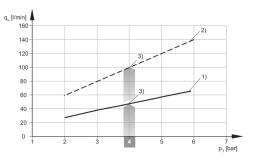
R412010608

Dimensions





Air consumption qv depending on working pressure p1

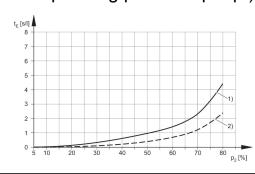


1) Ø nozzle [[1.0] mm]

2) Ø nozzle [[1.5] mm]

3) optimum working pressure

Evacuation time tE depending on vacuum p2 for 1 I volume (with optimal operating pressure p1opt)



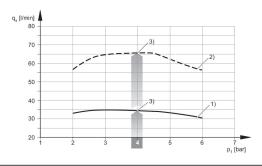
1) Ø nozzle [[1.0] mm] 2) Ø nozzle [[1.5] mm]



compact ejector, Series ECD-SV

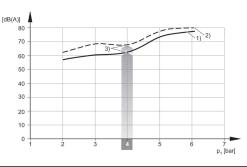
R412010608

Suction capacity qs depending on working pressure p1



1) Ø nozzle [[1.0] mm]
2) Ø nozzle [[1.5] mm]
3) optimum working pressure

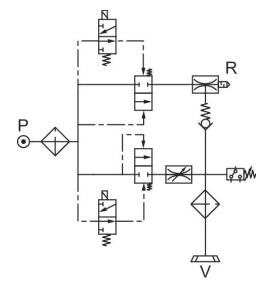
Noise level, suctioned



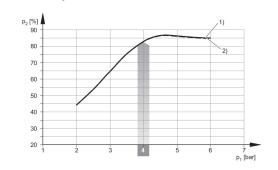
1) Ø nozzle [[1.0] mm] 2) Ø nozzle [[1.5] mm]

3) optimum working pressure

Circuit diagram ECD-SV-...NC

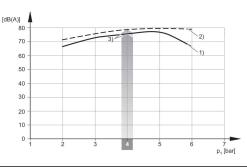


Vacuum p2 depending on working pressure p1



1) Ø nozzle [[1.0] mm] 2) Ø nozzle [[1.5] mm]

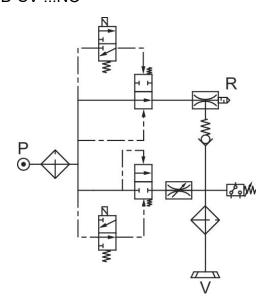
Noise level at free suctioning



1) Ø nozzle [[1.0] mm] 2) Ø nozzle [[1.5] mm]

3) optimum working pressure

Circuit diagram ECD-SV-...NO



Δ