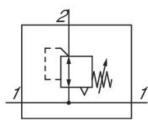
# Pressure regulator, Series AS1-RGS-...-DS

## R412010558

#### General series information Series AS1

■ The AVENTICS Series AS1 is a modular, versatile maintenance unit for universal application. This Series offers compact dimensions, is highly efficient, lightweight and easy-to-use. The AVENTICS Series AS guarantees reliability, safety, and efficiency with a simplified assembly and maintenance efforts.





#### Technical data

Industry Industrial

**Function** Standard pressure regulator

**Parts** Pressure regulator with continuous pressure

supply

12 bar

Pressure gauge without pressure gauge

Mounting orientation Any

Regulator type Diaphragm-type pressure regulator

Port G 1/4

Nominal flow Qn 1000 l/min

Regulation range min. 0.1 bar

Regulation range max. 1 bar

0.1 bar Working pressure min.

Working pressure max -10 °C Min. ambient temperature

Max. ambient temperature 50 °C
Air supply left
Activation Manual

Regulator function with relieving air exhaust
Regulator type Can be assembled into blocks

Pressure supply double
Lock type not lockable

with continuous pressure supply with continuous pressure supply

Max. pressure gauge Ø in blocked state 40 mm

Medium Compressed air

Neutral gases

Weight 0.206 kg

#### Material

Housing material Polyamide

Material front plate Acrylonitrile butadiene styrene
Seal material Acrylonitrile butadiene rubber

Part No. R412010558

#### **Technical information**

The pressure dew point must be at least 15 °C less than ambient and medium temperature and may not exceed 3 °C.

Relieving exhaust (≤ 0.3 bar over set pressure)

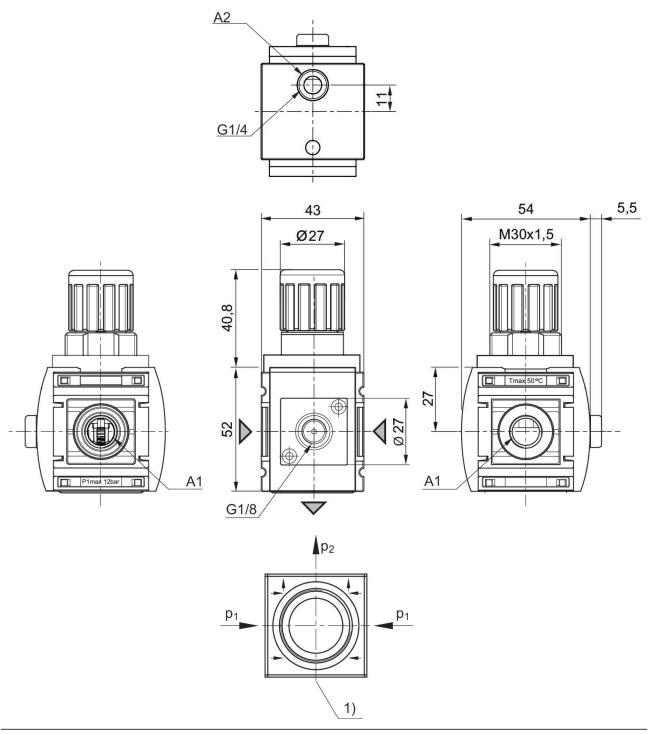
With rear exhaust (>3 bar)

Nominal flow Qn with secondary pressure p2 = 6 bar at  $\Delta p$  = 1 bar

Order pressure gauge separately



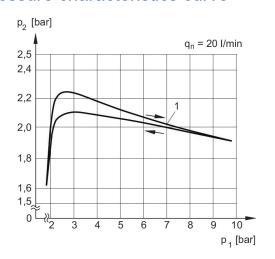
## Dimensions in mm



A1 = input A2 = output 1) Pressure gauge connection



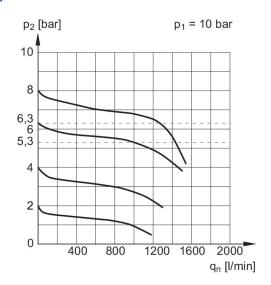
## Pressure characteristics curve



p1 = Working pressure p2 = Secondary pressure qn = Nominal flow

1) = Starting point

## Flow rate characteristic, p2 = 0,05 - 7 bar

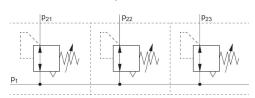


p1 = Working pressure

p2 = Secondary pressure

qn = Nominal flow

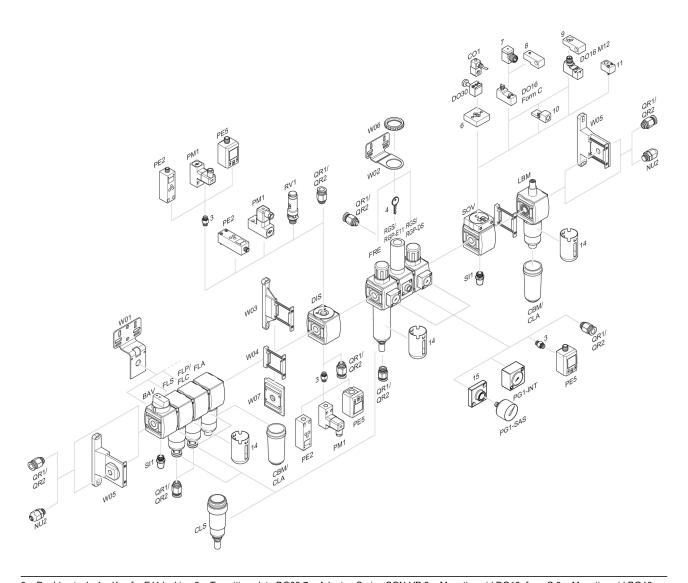
## Application example



p1 = Working pressure



### Accessories overview



3 = Double nipple 4 = Key for E11 locking 6 = Transition plate DO30 7 = Adapter, Series CON-VP 8 = Mounting aid DO16, form C 9 = Mounting aid DO16, M12 10 = Adapter for external pilot air 11 = Adapter pneumatic operation 14 = Protective guard 15 = Transition plate for assembling a pressure gauge with connection thread G 1/8

