Series AS5

The AVENTICS Series AS5 is a modular, versatile maintenance unit for universal application. This Series offers compact dimensions, is highly efficient, lightweight and easy-to-use. The AVENTICS Series AS guarantees reliability, safety, and efficiency with a simplified assembly and maintenance efforts.





Technical data

Industry Industrial Parts Filter

Reservoir, polycarbonate, with PA protective

guard

7:7:-

Port G 3/4
Filter porosity 40 µm

Nominal flow Qn 7800 l/min

Condensate drain fully automatic, closed without pressure

Min. working pressure

Max. working pressure

1.5 bar

1.6 bar

Min. ambient temperature

1.7 c

1.8 bar

1.9 c

1.9 c

1.9 c

1.5 bar

1.5 bar

1.6 bar

1.7 c

1.8 c

1.9 c

1.

Medium Compressed air Neutral gases

Max. achievable compressed air class acc. to

ISO 8573-1:2010

Filter reservoir volume 87 cm³

Filter element exchangeable

Weight 0.769 kg

Mounting orientation vertical

R412009005

Type Can be assembled into blocks

Material

Housing material Polyamide

Material front plate Acrylonitrile butadiene styrene
Seal material Acrylonitrile butadiene rubber

Material threaded bushing

Material reservoir

Material protective guard

Material filter insert

Polycarbonate

Polyamide

Sintered bronze

Part No.

R412009005

Technical information

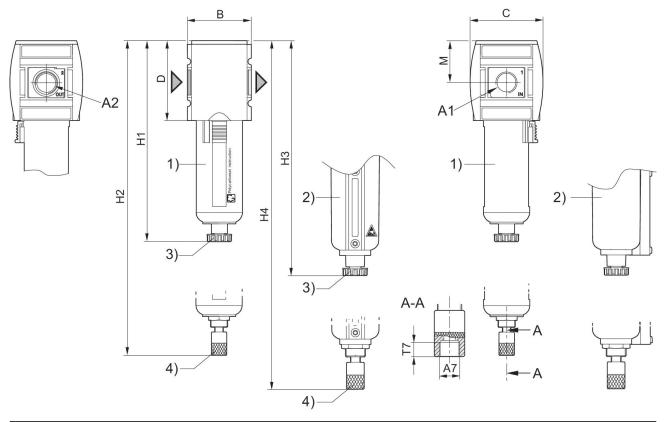
The pressure dew point must be at least 15 °C less than ambient and medium temperature and may not exceed 3 °C.

Note: Polycarbonate reservoirs are susceptible to solvents, supplementary information can be found at "Customer information".

A change in the flow direction (from air supply on the left to air supply on the right) occurs by rotating installation by 180° about the vertical axis. Please see the operating instructions for further details.

Also suitable for separation of fluid oil or water due to the design.

Dimensions



Dimensions in mm

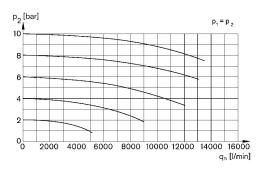
Part No.	A1	A2	A7		С	D	H1	H2	H3
R412009003	G 3/4	G 3/4	G 1/8	85	103	109	250	266	254
R412009004	G 3/4	G 3/4	G 1/8	85	103	109	250	266	254
R412009005	G 3/4	G 3/4	G 1/8	85	103	109	250	266	254
R412009012	G 1	G 1	G 1/8	85	103	109	250	266	254
R412009013	G 1	G 1	G 1/8	85	103	109	250	266	254
R412009014	G 1	G 1	G 1/8	85	103	109	250	266	254

Part No.	H4	M	Т7
R412009003	270.5	58	8.5
R412009004	270.5	58	8.5
R412009005	270.5	58	8.5
R412009012	270.5	58	8.5
R412009013	270.5	58	8.5
R412009014	270.5	58	8.5

A1 = input A2 = output A7 = condensate drain 1) Plastic reservoir and protective guard with window

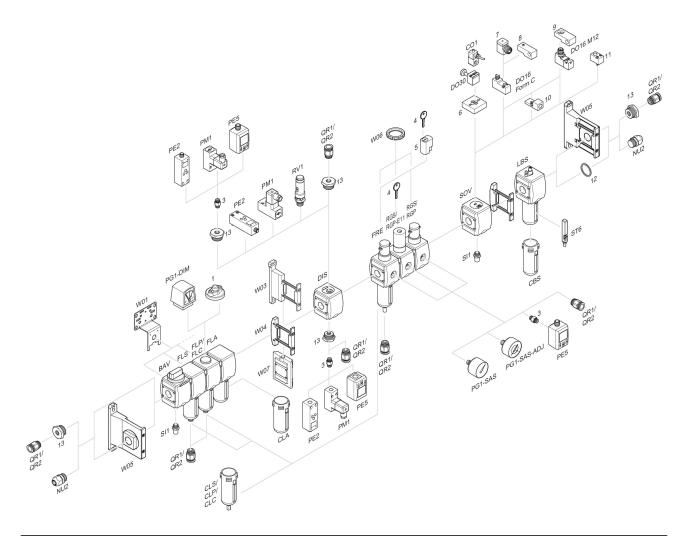
²⁾ Metal reservoir with level indicator
3) Semi-automatic condensate drain
4) Fully automatic condensate drain

Flow rate characteristic, p2 = 0,05 - 7 bar



p1 = Working pressure p2 = Secondary pressure qn = Nominal flow

Accessories overview



1 = contamination display 3 = Double nipple 4 = Key for E11 locking 5 = mortise lock 6 = Transition plate DO30 7 = Adapter, Series CON-VP 8 = Mounting aid DO16, form C 9 = Mounting aid DO16, M12 10 = Adapter for external pilot air 11 = Adapter pneumatic operation 12 = Sealing ring 13 = Reducing nipple