Ejector, Series EBS

R412007460

AVENTICS Series EBS Ejectors

The AVENTICS Series EBS ejectors are the convincing and talented multi-taskers within the AVENTICS ejector Series. Parallel to the main advantages of this ejector Series, these ejectors offer additional benefits due to their enormous versatility.



Technical data

Industry Industrial
Activation Electrically
Note push-in fitting
Type Ejector

Version pneumatic control, T-design

with silencer with silencer Nozzle Ø 2.5 mm

vacuum switch electronic, non-adjustable

Min. working pressure3 barMax. working pressure6 barMin. ambient temperature0 °CMax. ambient temperature50 °CMin. medium temperature0 °CMax. medium temperature50 °C

Medium Compressed air

Min. oil content of compressed air 0 mg/m³ Max. oil content of compressed air 1 mg/m³ 5 µm Max. particle size Compressed air connection Ø 8 Ø 10 Vacuum connection+ Max. suction capacity 218 I/min Air consumption at p.opt. 311 I/min 82 % Max. vacuum level at p.opt Sound pressure level intake effect 75 dB Sound pressure level intake effect 78 dB



Protection against overpressure (max.) 5 bar
Display LED
Protection class IP40
Operational voltage DC 24 V
Hysteresis < 0,02 bar

Repeatability (% of full scale value) ± 1 %

Voltage tolerance DC -20% / +10%

Switch output current 60 mA
Local current consumption <15 mA
Switching point -0.6 bar
Weight 0.145 kg

Housing material Polyamide fiber-glass reinforced Seal material Acrylonitrile butadiene rubber

Nozzle material Aluminum

Material release ring Polyamide

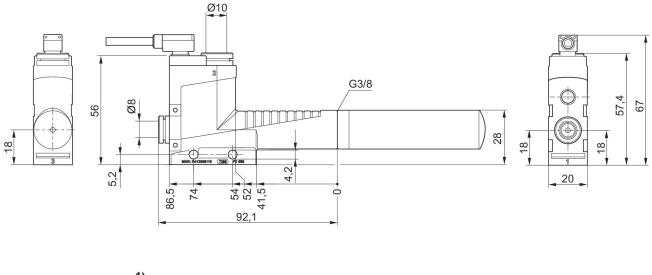
Silencer material Polyethylene

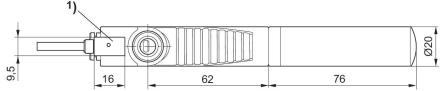
Part No. R412007460

Technical information

Note: All data refers to an ambient pressure of [[1,013] bar] and an ambient temperature of [[20]°C]. The pressure dew point must be at least 15 °C less than ambient and medium temperature and may not exceed 3 °C.

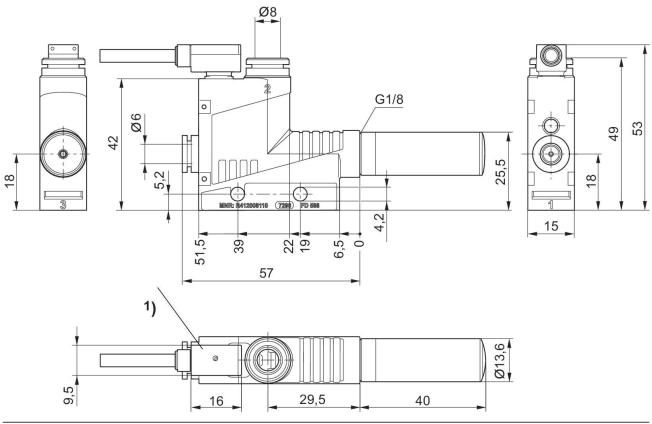
Fig. 3





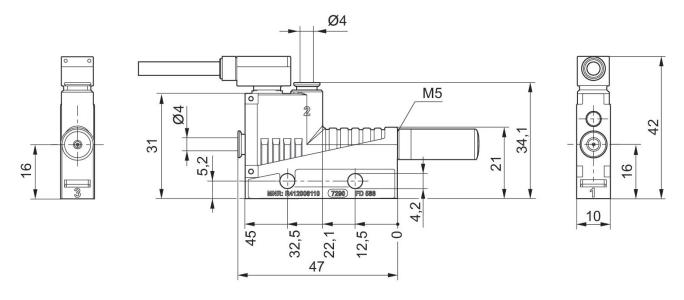
¹⁾ Vacuum switch is rotatable, not exchangeable Cable length, 3 m, 3-wire, shielded

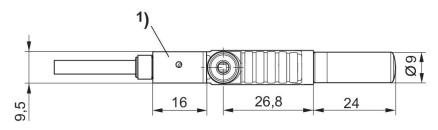
Fig. 2 R412007457



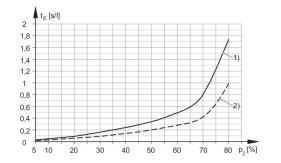
¹⁾ Vacuum switch is rotatable, not exchangeable Cable length, 3 m, 3-wire, shielded

Fig. 1 R412007455



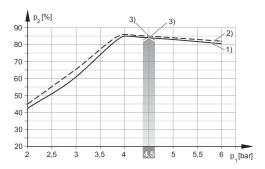


¹⁾ Vacuum switch is rotatable, not exchangeable Cable length, 3 m, 3-wire, shielded

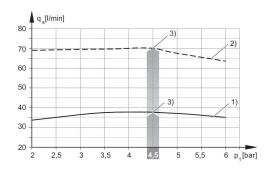


1) = Ø nozzle 2.0 mm 2) = Ø nozzle 2.5 mm

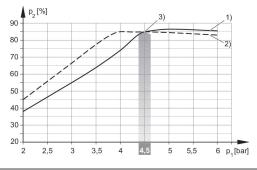
Vacuum p2 depending on working pressure p1



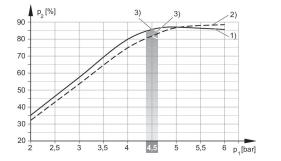
- 1) = \emptyset nozzle 0.5 mm 2) = \emptyset nozzle 0.7 mm 3) optimum working pressure



- 1) = \emptyset nozzle 1.0 mm 2) = \emptyset nozzle 1.5 mm
- 3) optimum working pressure

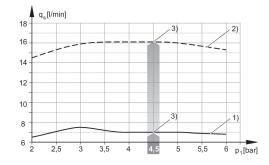


- 1) = Ø nozzle 1.0 mm 2) = Ø nozzle 1.5 mm
- 3) optimum working pressure

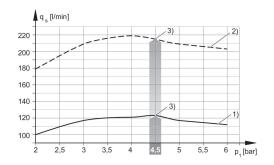


- 1) = Ø nozzle 2.0 mm 2) = Ø nozzle 2.5 mm
- 3) optimum working pressure

Suction capacity qs depending on working pressure p1

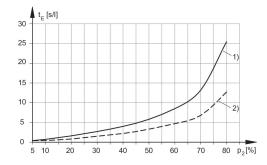


- 1) = Ø nozzle 0.5 mm 2) = Ø nozzle 0.7 mm
- 3) optimum working pressure

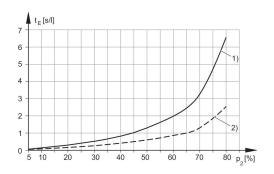


- 1) = Ø nozzle 2.0 mm 2) = Ø nozzle 2.5 mm
- 3) optimum working pressure

Evacuation time tE depending on vacuum p2 for 1 I volume (with optimal operating pressure p1opt)

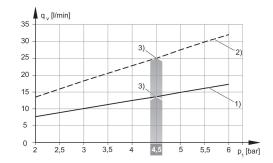


1) = Ø nozzle 0.5 mm 2) = Ø nozzle 0.7 mm

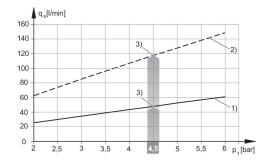


1) = Ø nozzle 1.0 mm 2) = Ø nozzle 1.5 mm

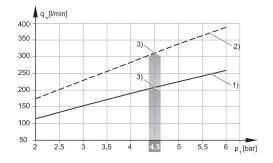
Air consumption qv depending on working pressure p1



- 1) = \emptyset nozzle 0.5 mm 2) = \emptyset nozzle 0.7 mm
- 3) optimum working pressure



- 1) = Ø nozzle 1.0 mm 2) = Ø nozzle 1.5 mm 3) optimum working pressure



- 1) = \emptyset nozzle 2.0 mm 2) = \emptyset nozzle 2.5 mm 3) optimum working pressure