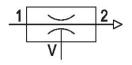
Ejector, Series EBS

R412007450

AVENTICS Series EBS Ejectors

The AVENTICS Series EBS ejectors are the convincing and talented multi-taskers within the AVENTICS ejector Series. Parallel to the main advantages of this ejector Series, these ejectors offer additional benefits due to their enormous versatility.





Technical data

Industry Industrial
Activation Pneumatically
Note push-in fitting
Type Ejector

Version pneumatic control, T-design

with silencer

Nozzle Ø

0.7 mm

Min. working pressure

3 bar

Max. working pressure

6 bar

Min. ambient temperature

Min. ambient temperature0 °CMax. ambient temperature60 °CMin. medium temperature0 °CMax. medium temperature60 °C

Medium Compressed air



Ejector, Series EBS

R412007450

16 l/min
25 l/min
85 %
59 dB
65 dB
0.007 kg

Housing material Polyamide fiber-glass reinforced Seal material Acrylonitrile butadiene rubber

Nozzle material Aluminum

Material release ring Polyamide

Silencer material Polyethylene

Part No. R412007450

Technical information

Note: All data refers to an ambient pressure of [[1,013] bar] and an ambient temperature of [[20]°C]. The pressure dew point must be at least 15 °C less than ambient and medium temperature and may not exceed 3 °C.

Fig. 3

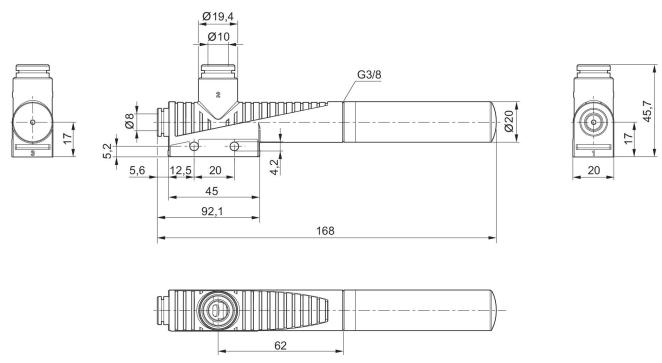


Fig. 2

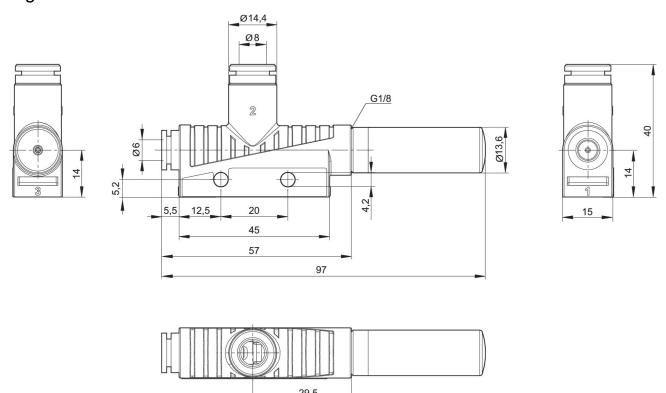
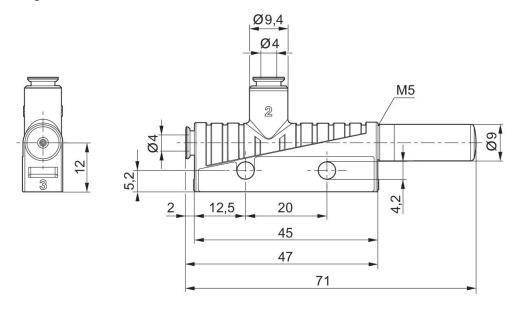
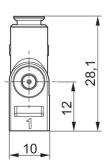
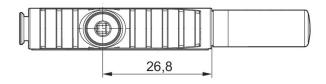
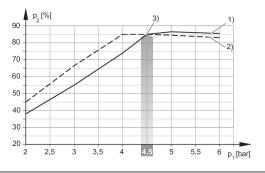


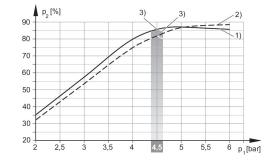
Fig. 1





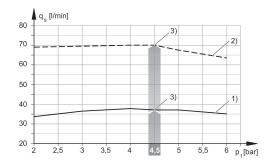


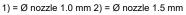




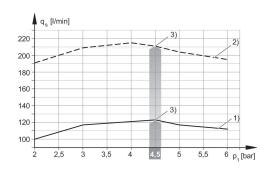
^{1) =} Ø nozzle 1.0 mm 2) = Ø nozzle 1.5 mm 3) optimum working pressure

^{1) =} Ø nozzle 2.0 mm 2) = Ø nozzle 2.5 mm 3) optimum working pressure

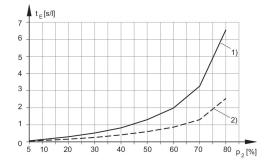




³⁾ optimum working pressure

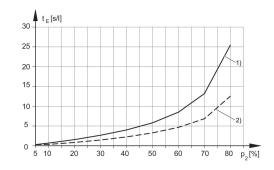


^{1) =} Ø nozzle 2.0 mm 2) = Ø nozzle 2.5 mm

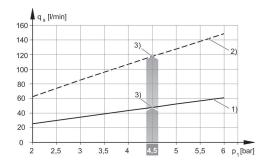


1) = Ø nozzle 1.0 mm 2) = Ø nozzle 1.5 mm

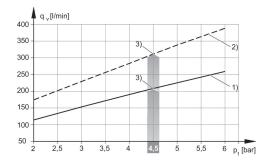
Evacuation time tE depending on vacuum p2 for 1 l volume (with optimal operating pressure p1opt)



1) = Ø nozzle 0.5 mm 2) = Ø nozzle 0.7 mm



^{1) =} Ø nozzle 1.0 mm 2) = Ø nozzle 1.5 mm



- 1) = \emptyset nozzle 2.0 mm 2) = \emptyset nozzle 2.5 mm
- 3) optimum working pressure

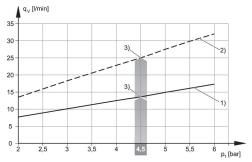
³⁾ optimum working pressure

³⁾ optimum working pressure

p₂[%]

R412007450

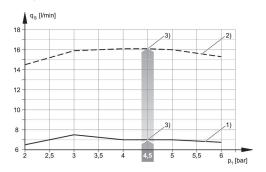
Air consumption qv depending on working pressure p1





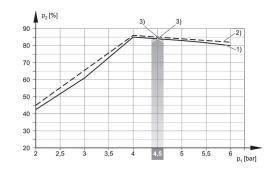
^{1) =} \emptyset nozzle 0.5 mm 2) = \emptyset nozzle 0.7 mm

Suction capacity qs depending on working pressure p1



^{1) =} \emptyset nozzle 0.5 mm 2) = \emptyset nozzle 0.7 mm

Vacuum p2 depending on working



- 1) = \emptyset nozzle 0.5 mm 2) = \emptyset nozzle 0.7 mm
- 3) optimum working pressure

1,8 1,4 1,2 0,8

0,6

0,2

pressure p1

1) = Ø nozzle 2.0 mm 2) = Ø nozzle 2.5 mm

³⁾ optimum working pressure

³⁾ optimum working pressure