**R412007194** 2024-05-14

# **AVENTICS Series AS3 Air Preparation Units**

The AVENTICS Series AS3 is a modular, versatile maintenance unit for universal application. This Series offers compact dimensions, is highly efficient, lightweight and easy-to-use. The AVENTICS Series AS guarantees reliability, safety, and efficiency with a simplified assembly and maintenance efforts.





#### Technical data

Industry Industrial

Parts Filter pressure regulator

Reservoir reservoir, polycarbonate, with PA protective

guard

Port G 3/8

Nominal flow Qn 5100 I/min

Filter porosity 5 µm

Condensate drain fully automatic, open without pressure

Pressure gauge without pressure gauge

Min. working pressure 1.5 bar Max. working pressure 16 bar

Min. ambient temperature -10 °C

Max. ambient temperature 50 °C

Min. regulation range 0.5 bar

Max. regulation range 10 bar

Lock type for padlocks

Type 1-part

Type Can be assembled into blocks

Pressure supply single Mounting orientation vertical



Series AS3

R412007194 2024-05-14

Regulator type Diaphragm-type pressure regulator

Regulator function with relieving air exhaust

Filter element exchangeable

Filter reservoir volume 49 cm<sup>3</sup> Max. achievable compressed air class acc. to 6 : 7 : -

ISO 8573-1:2010

Medium Compressed air

Neutral gases

Weight 0.87 kg

#### Material

Housing material Polyamide

Seal material Acrylonitrile butadiene rubber Material front plate Acrylonitrile butadiene styrene

Material threaded bushing

Material reservoir

Material protective guard

Material filter insert

Part No.

Die cast zinc

Polycarbonate

Polyamide

Polyethylene

R412007194

#### Technical information

The pressure dew point must be at least 15 °C less than ambient and medium temperature and may not exceed 3 °C.

Note: Polycarbonate reservoirs are susceptible to solvents, supplementary information can be found at "Customer information".

A change in the flow direction (from air supply on the left to air supply on the right) occurs by rotating installation by 180° about the vertical axis. Please see the operating instructions for further details.

Also suitable for separation of fluid oil or water due to the design.

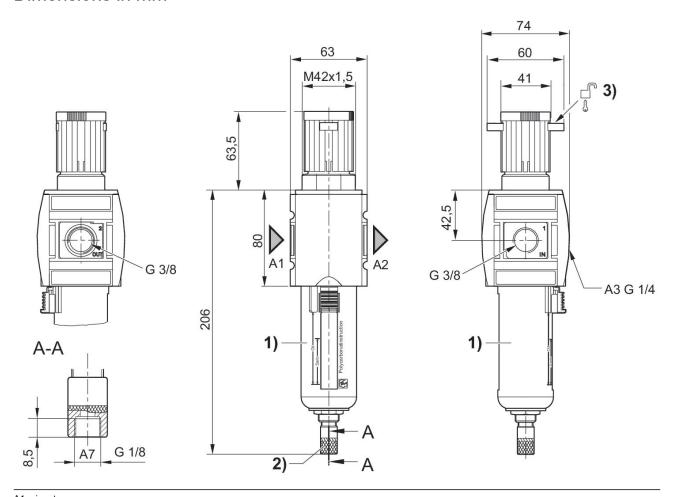
Nominal flow Qn with secondary pressure p2 = 6 bar at  $\Delta p$  = 1 bar

Order pressure gauge separately

The delivered product may vary from that in the illustration.

R412007194 2024-05-14

#### Dimensions in mm



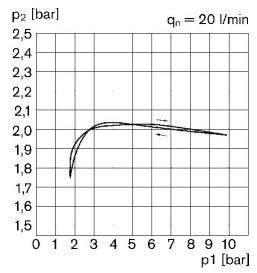
A1 = input A2 = output

A3 = pressure gauge connection
A7 = condensate drain
1) Plastic reservoir and protective guard with window

<sup>2)</sup> Fully automatic condensate drain3) Mounting option for padlocks, max. shackle Ø 8

R412007194 2024-05-14

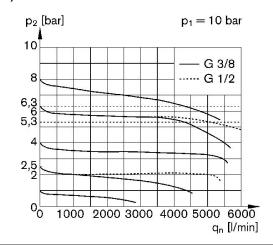
#### Pressure characteristics curve



p2 = Secondary pressure qn = Nominal flow

p1 = Working pressure

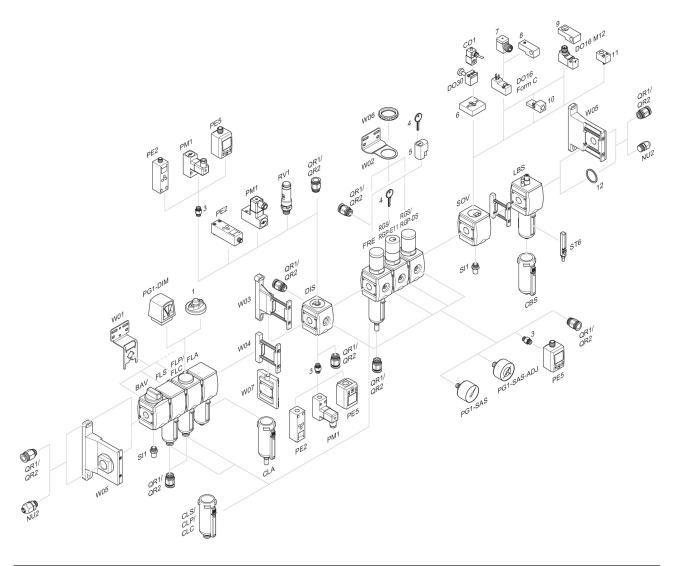
### Flow rate characteristic (p2: 0,5 - 8 bar)



- p1 = Working pressure
- p2 = Secondary pressure
- qn = Nominal flow

R412007194 2024-05-14

#### Accessories overview



1 = contamination display 3 = Double nipple 4 = Key for E11 locking 5 = mortise lock 6 = Transition plate DO30 7 = Adapter, Series CON-VP 8 = Mounting aid DO16, form C 9 = Mounting aid DO16, M12 10 = Adapter for external pilot air 11 = Adapter pneumatic operation 12 = Sealing ring