**R412007011** 2024-05-15

#### **Series AS3**

The AVENTICS Series AS3 is a modular, versatile maintenance unit for universal application. This Series offers compact dimensions, is highly efficient, lightweight and easy-to-use. The AVENTICS Series AS guarantees reliability, safety, and efficiency with a simplified assembly and maintenance efforts.





#### Technical data

Industry Industrial Parts Filter

Reservoir, polycarbonate, with PA protective

guard

Neutral gases

6:7:-

Port G 1/2

Nominal flow Qn 3500 I/min

Condensate drain fully automatic, closed without pressure

Min. working pressure

Max. working pressure

1.5 bar

1.6 bar

Min. ambient temperature

Max. ambient temperature

50 °C

Medium Compressed air

Max. achievable compressed air class acc. to

ISO 8573-1:2010

Filter reservoir volume 49 cm<sup>3</sup>

Filter element exchangeable

Weight 0.41 kg
Mounting orientation vertical

Type Can be assembled into blocks

# Filter, Series AS3-FLS

R412007011 2024-05-15

#### Material

Housing material Polyamide

Material front plate Acrylonitrile butadiene styrene Seal material Acrylonitrile butadiene rubber

Material threaded bushing Die cast zinc

Material reservoir Polycarbonate

Material protective guard Polyamide

Material filter insert Polyethylene

Part No. R412007011

#### Technical information

The pressure dew point must be at least 15 °C less than ambient and medium temperature and may not exceed 3 °C.

Note: Polycarbonate reservoirs are susceptible to solvents, supplementary information can be found at "Customer information".

Nominal flow Qn with secondary pressure p2 = 6 bar at  $\Delta p$  = 1 bar

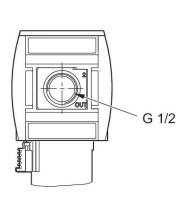
A change in the flow direction (from air supply on the left to air supply on the right) occurs by rotating installation by 180° about the vertical axis. Please see the operating instructions for further details.

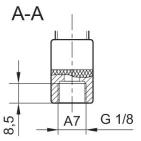
Also suitable for separation of fluid oil or water due to the design.

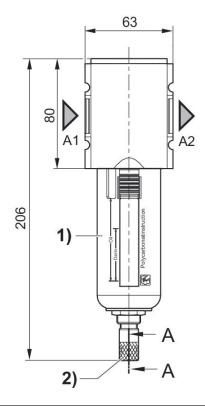
The delivered product may vary from that in the illustration.

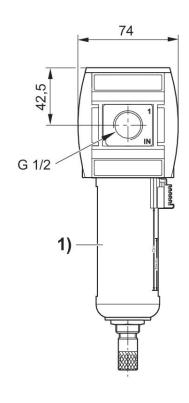
R412007011 2024-05-15

## Dimensions in mm

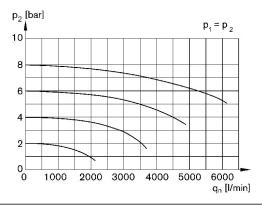








## Flow rate characteristic, p2 = 0,05 - 7 bar



A1 = input

A2 = output

A7 = condensate drain

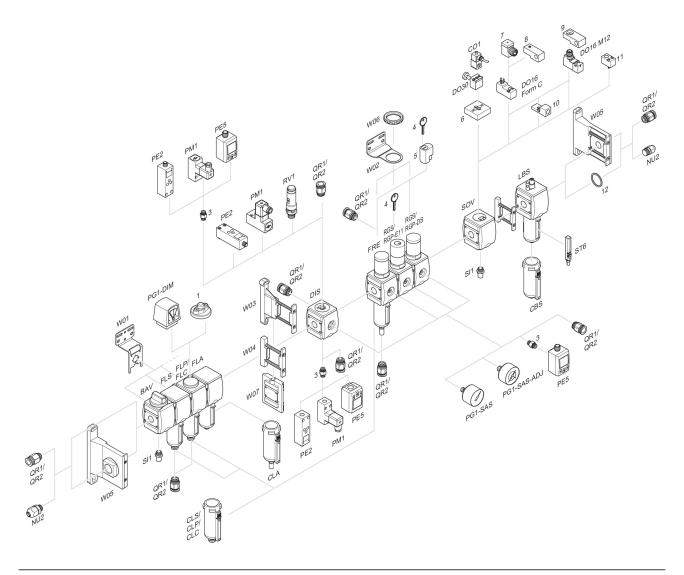
<sup>1)</sup> Plastic reservoir and protective guard with window

<sup>2)</sup> Fully automatic condensate drain

p1 = Working pressure p2 = Secondary pressure qn = Nominal flow

R412007011 2024-05-15

## Accessories overview



1 = contamination display 3 = Double nipple 4 = Key for E11 locking 5 = mortise lock 6 = Transition plate DO30 7 = Adapter, Series CON-VP 8 = Mounting aid DO16, form C 9 = Mounting aid DO16, M12 10 = Adapter for external pilot air 11 = Adapter pneumatic operation 12 = Sealing ring