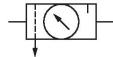
Air preparation unit, 2-part, Series AS2-ACD

R412006298 2024-03-18

AVENTICS Series AS2 Air Preparation Units

The AVENTICS Series AS2 is a modular, versatile maintenance unit for universal application. This Series offers compact dimensions, is highly efficient, lightweight and easy-to-use. The AVENTICS Series AS guarantees reliability, safety, and efficiency with a simplified assembly and maintenance efforts.





Technical data

Industry Industrial

Parts Air preparation units

Components Filter pressure regulator

Lubricator

Reservoir reservoir, polycarbonate, with PA protective

guard

Port G 1/4

Nominal flow Qn 1800 I/min

Filter porosity 5 µm

Condensate drain semi-automatic, open without pressure

Pressure gauge with pressure gauge

Min. working pressure

Max. working pressure

Min. ambient temperature

Max. ambient temperature

50 °C

Min. regulation range

0.5 bar

Max. regulation range

8 bar

Lock type for padlocks

Type 2-part

Type Can be assembled into blocks

Air preparation unit, 2-part, Series AS2-ACD

AS2

R412006298 2024-03-18

Pressure supply single Mounting orientation vertical

Regulator type Diaphragm-type pressure regulator

Regulator function with relieving air exhaust

Filter element exchangeable

Filter reservoir volume 28 cm³ Max. achievable compressed air class acc. to 6 : 7 : -

ISO 8573-1:2010

Lubricator reservoir volume 40 cm³

Type of filling Manual oil filling

Semi-automatic oil filling during operation

Medium Compressed air

Neutral gases

Weight 0.633 kg

Material

Housing material Polyamide

Seal material Acrylonitrile butadiene rubber Material front plate Acrylonitrile butadiene styrene

Material threaded bushing

Material reservoir

Material protective guard

Material filter insert

Polyamide

Polyethylene

Part No.

R412006298

Technical information

The pressure dew point must be at least 15 °C less than ambient and medium temperature and may not exceed 3 °C.

Note: Polycarbonate reservoirs are susceptible to solvents, supplementary information can be found at "Customer information".

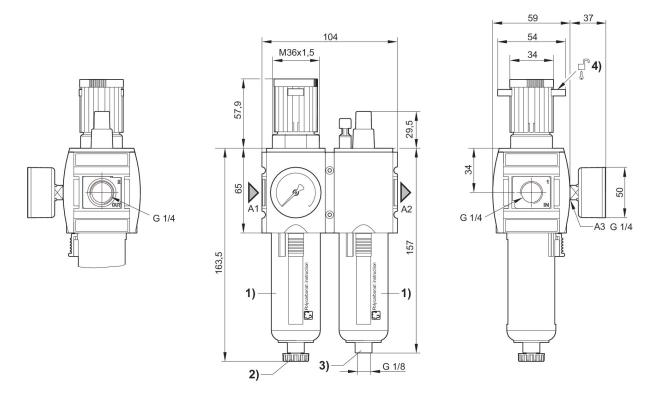
Nominal flow Qn with secondary pressure p2 = 6 bar at Δp = 1 bar

A change in the flow direction (from air supply on the left to air supply on the right) occurs by rotating installation by 180° about the vertical axis. Please see the operating instructions for further details.

Also suitable for separation of fluid oil or water due to the design.

R412006298 2024-03-18

Dimensions in mm

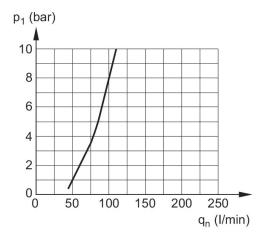


A1 = input

- A3 = pressure gauge connection

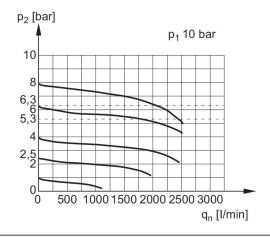
 1) Plastic reservoir and protective guard with window
- 2) Semi-automatic condensate drain
- 3) Port for semi-automatic oil filling
 4) Mounting option for padlocks, max. shackle Ø 8

Lubricator activation margin



p1 = Working pressure qn = Nominal flow

Flow rate characteristic (p2: 0,5 - 8 bar)



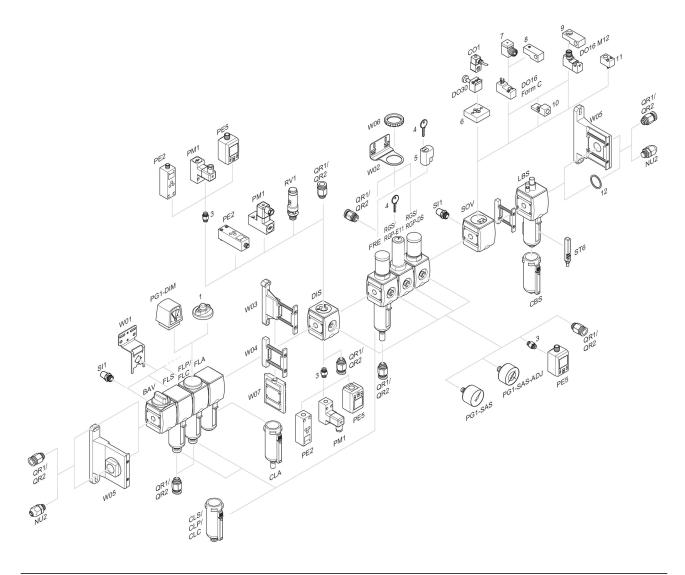
p1 = Working pressure p2 = Secondary pressure

A2 = output

qn = Nominal flow

R412006298 2024-03-18

Accessories overview



^{1 =} contamination display 3 = Double nipple 4 = Key for E11 locking 5 = mortise lock 6 = Transition plate DO30 7 = Adapter, Series CON-VP 8 = Mounting aid DO16, form C 9 = Mounting aid DO16, M12 10 = Adapter for external pilot air 11 = Adapter pneumatic operation 12 = Sealing ring