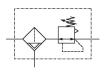
# Filter pressure regulator, Series AS2-FRE

R412006175 2024-03-18

### **AVENTICS Series AS2 Air Preparation** Units

The AVENTICS Series AS2 is a modular, versatile maintenance unit for universal application. This Series offers compact dimensions, is highly efficient, lightweight and easy-to-use. The AVENTICS Series AS guarantees reliability, safety, and efficiency with a simplified assembly and maintenance efforts.





### Technical data

Max. regulation range

Industry Industrial

**Parts** Filter pressure regulator

Reservoir reservoir, polycarbonate, with PA protective

guard

8 bar

Port G 1/4

Nominal flow Qn 2100 l/min

Filter porosity 5 µm

Condensate drain semi-automatic, open without pressure

Pressure gauge without pressure gauge

Min. working pressure 1.5 bar 16 bar Max. working pressure -10 °C Min. ambient temperature 50 °C Max. ambient temperature 0.5 bar Min. regulation range

for padlocks Lock type

Type 1-part

Type Can be assembled into blocks

Pressure supply single Mounting orientation vertical

# Filter pressure regulator, Series AS2-FRE

AS2

R412006175 2024-03-18

Regulator type Diaphragm-type pressure regulator

Regulator function with relieving air exhaust

Filter element exchangeable

Filter reservoir volume 28 cm<sup>3</sup> Max. achievable compressed air class acc. to 6 : 7 : -

ISO 8573-1:2010

Medium Compressed air

Neutral gases

Weight 0.304 kg

#### Material

Housing material Polyamide

Seal material Acrylonitrile butadiene rubber Material front plate Acrylonitrile butadiene styrene

Material threaded bushing

Material reservoir

Material protective guard

Material filter insert

Part No.

Die cast zinc

Polycarbonate

Polyamide

Polyethylene

R412006175

## **Technical information**

The pressure dew point must be at least 15 °C less than ambient and medium temperature and may not exceed 3 °C.

Note: Polycarbonate reservoirs are susceptible to solvents, supplementary information can be found at "Customer information".

Nominal flow Qn with secondary pressure p2 = 6 bar at  $\Delta p$  = 1 bar

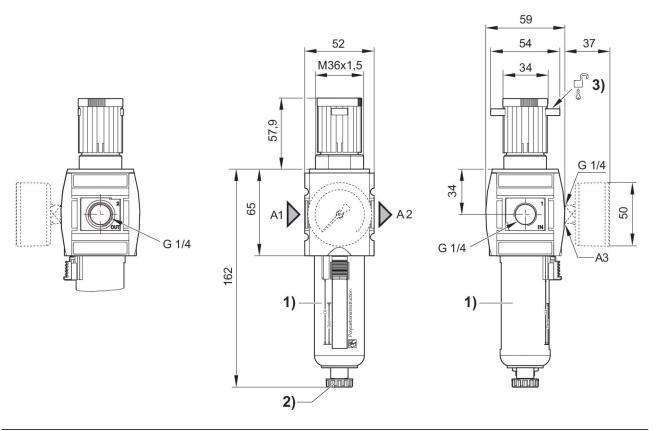
A change in the flow direction (from air supply on the left to air supply on the right) occurs by rotating installation by 180° about the vertical axis. Please see the operating instructions for further details.

Also suitable for separation of fluid oil or water due to the design.

Order pressure gauge separately

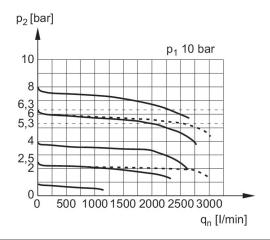
2024-03-18 R412006175

## Dimensions in mm



A1 = input

# Flow rate characteristic, p2 = 0,05 - 7 bar



p1 = Working pressure

A2 = output

A3 = pressure gauge connection

<sup>1)</sup> Plastic reservoir and protective guard with window

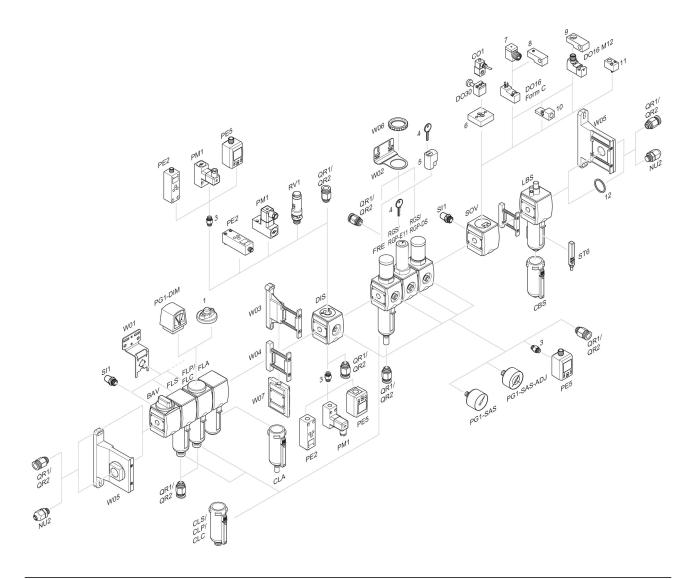
<sup>2)</sup> Semi-automatic condensate drain
3) Mounting option for padlocks, max. shackle Ø 8

p2 = Secondary pressure

qn = Nominal flow

2024-03-18

# Accessories overview



<sup>1 =</sup> contamination display 3 = Double nipple 4 = Key for E11 locking 5 = mortise lock 6 = Transition plate DO30 7 = Adapter, Series CON-VP 8 = Mounting aid DO16, form C 9 = Mounting aid DO16, M12 10 = Adapter for external pilot air 11 = Adapter pneumatic operation 12 = Sealing ring