#### R412006134

#### **Series AS2**

The AVENTICS Series AS2 is a modular, versatile maintenance unit for universal application. This Series offers compact dimensions, is highly efficient, lightweight and easy-to-use. The AVENTICS Series AS guarantees reliability, safety, and efficiency with a simplified assembly and maintenance efforts.





### Technical data

Industry Industrial

Function Standard pressure regulator

Parts Pressure regulator with continuous pressure

supply

Mounting orientation Any

Regulator type Diaphragm-type pressure regulator

Port G 3/8

Nominal flow Qn 2700 l/min
Min. regulation range 0.5 bar
Max. regulation range 10 bar
Min. working pressure 0.5 bar

Max. working pressure 16 bar
Min. ambient temperature -10 °C
Max. ambient temperature 50 °C

Activation Mechanical

Regulator function with relieving air exhaust
Regulator type Can be assembled into blocks

Pressure supply double

Lock type for padlocks

with continuous pressure supply with continuous pressure supply

# Pressure regulator, Series AS2-RGS-...-DS

2024-05-23

R412006134

Max. pressure gauge Ø in blocked state 50 mm

Medium Compressed air

Neutral gases

Weight 0.248 kg

Material

Housing material Polyamide

Material front plate Acrylonitrile butadiene styrene
Seal material Acrylonitrile butadiene rubber

Material threaded bushing Die cast zinc Part No. R412006134

### Technical information

The pressure dew point must be at least 15 °C less than ambient and medium temperature and may not exceed 3 °C.

The rear pressure gauge connection on the pressure regulator is closed with a blanking plug, the front connection is open. Depending on the customer application, a second blanking plug may be necessary. Please order separately (see accessories).

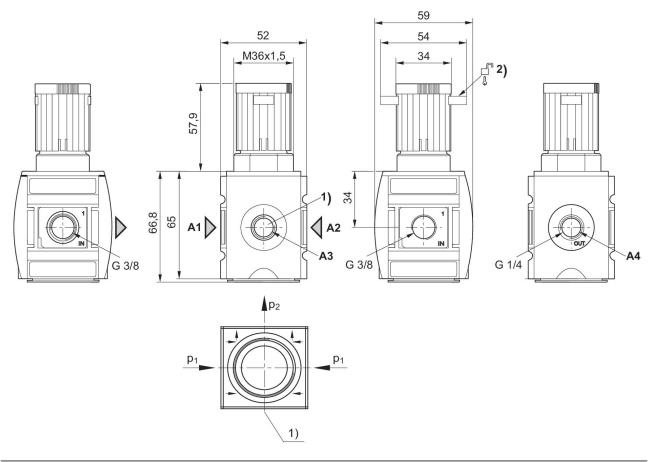
Nominal flow Qn with secondary pressure p2 = 6 bar at  $\Delta p$  = 1 bar

Relieving exhaust (≤ 0.3 bar over set pressure)

With rear exhaust (>3 bar)

Order pressure gauge separately

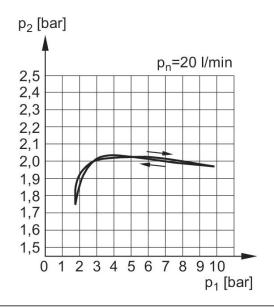
### Dimensions in mm



A1 = input A2 = output
A3 = pressure gauge connection
A4 = controlled connection
1) Pressure gauge connection
2) Mounting option for padlocks, max. shackle Ø 8

R412006134

### Pressure characteristics curve

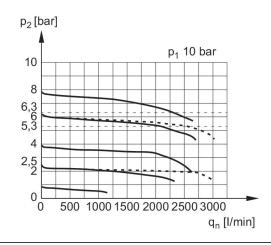


p1 = Working pressure

p2 = Secondary pressure

qn = Nominal flow

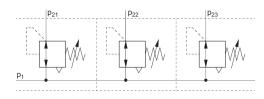
## Flow rate characteristic p2: 0,5 - 10 bar



p1 = Working pressure p2 = Secondary pressure

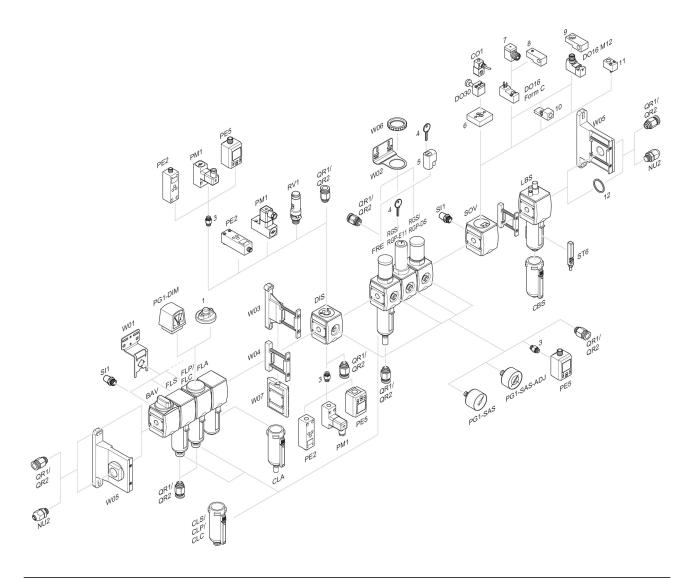
qn = Nominal flow

# Application example



p1 = Working pressure

### Accessories overview



<sup>1 =</sup> contamination display 3 = Double nipple 4 = Key for E11 locking 5 = mortise lock 6 = Transition plate DO30 7 = Adapter, Series CON-VP 8 = Mounting aid DO16, form C 9 = Mounting aid DO16, M12 10 = Adapter for external pilot air 11 = Adapter pneumatic operation 12 = Sealing ring