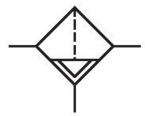
# Filter, Series 653

## G653ABBK6JA000A

#### General series information Series 653

■ The AVENTICS Series 653 is an easy-to-install line of pneumatic filters, regulators and lubricators (FRLs) that offer the industry's highest flow rates and widest temperature ratings. Available in 1/2-inch, 3/4-inch, and 1-inch port sizes, these FRLs are ideal for automotive and tire, packaging, food and beverage, and process applications requiring highly reliable operation and robust, modern-looking equipment. Available with integrated redundant safe exhaust valve and IIoT enabled air flow sensor.





#### Technical data

Industry Industrial Parts Filter

Reservoir Metal reservoir without window

Port G 1
Filter porosity 5 µm
Nominal flow Qn 4250 I/min

Condensate drain fully automatic, open without pressure

Working pressure min. 0 bar
Working pressure max 20 bar
Min. ambient temperature -20 °C
Max. ambient temperature 50 °C

Medium Compressed air Neutral gases



Medium temperature note Extended temperature range min./max. (optional)

-40 °C ... 80 °C

1:-:2

Certificates ATEX optional

Max. achievable compressed air class acc. to

ISO 8573-1:2010

Weight 1.14 kg

Type Can be assembled into blocks

#### **Material**

Housing material Aluminum

Seal material Nitrile butadiene rubber Material filter insert Sintered polyethylene

Material condensate drain Brass

Part No. G653ABBK6JA000A

#### **Technical information**

Other filter porosities on request.

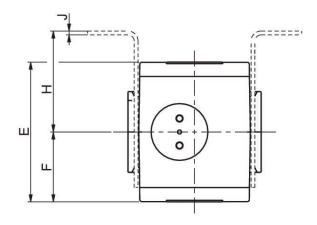
The pressure dew point must be at least 15 °C less than ambient and medium temperature and may not exceed 3 °C.

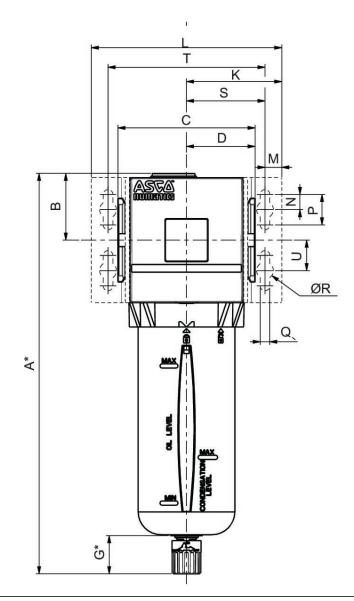
The oil content of compressed air must remain constant during the life cycle.

Use only the approved oils from AVENTICS. Further information can be found in the "Technical information" document (available in https://www.emerson.com/en-us/support).



## **Dimensions**



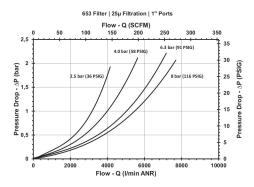


\*Variable dimension based on the type of drain specified, if an automatic drain is specified, add another [[5] mm] to the "G" dimension, which also adds 5 mm to the "A" dimension.

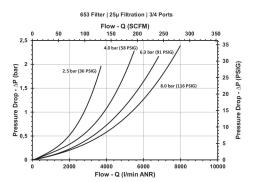


Series	653
Α	260,7
В	43,8
С	90
D	45
E	93,2
F	46,6
G	25
Н	62
J	3
К	62,5
L	125
М	11
N	10
Р	20
Q	6,3
R	11
s	51,5
Т	103
U	20

# Flow diagram G 1



# Flow diagram G 3/4





# Accessories overview

