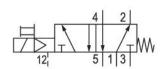
5/2-directional valve, Series 581, size 4

5814110720

ISO 5599-1, size 4, series 581

■ Qn = 5000 ... 6000 l/min





Technical data

Industry

Industrial

Activation

Electrically

Nominal flow Qn

6000 I/min

Switching principle

5/2

Compressed air connection output

Base plate ISO 5599-1

Working pressure min.

-0.95 bar

Working pressure max

10 bar

DC operating voltage

24 \

Voltage tolerance DC

-10% / +10%

Manual override

without detent

Electrical connection type

Plug

Electrical connection size

M12

Electr. connection

4-pin

Actuating control

Single Solenoid

Sealing principle

Soft Seal

Pilot

Internal

Standards

ISO 5599-1

Pilot valve width

22 mm



Valve type Spool valve

Blocking principle Single base plate principle

Connection type Plate connection

Return

With spring return

Compressed air connection input

Base plate ISO 5599-1

Compressed air connection, exhaust

Base plate ISO 5599-1

Compressed air connection pilot exhaust

M5

Power consumption DC

0.35 W

Flow conductance C

24.5 l/(s*bar) Frame size ISO 4

Control pressure min.

3 bar

Control pressure max.

10 bar

Min. ambient temperature

0°C

Max. ambient temperature

50 °C

Min. medium temperature

0°C

Max. medium temperature

50 °C Medium Compressed air Max. particle size

5 µm

Oil content of compressed air min.

0 mg/m³

Oil content of compressed air max.

5 mg/m³

Protection class with connection

IP65

Duty cycle 100 %

Typ. switch-on time

20 ms

Typ. switch-off time

80 ms

mounting screws with hexagon socket

Mounting screw tightening torque

10 Nm Weight 1.4 kg

Housing material

Aluminum

Seal material

Acrylonitrile butadiene rubber

Part No. 5814110720

Technical information

Switch-on power: 1 W for 40 ms

The min. control pressure must be adhered to, since otherwise faulty switching and valve failure may result!

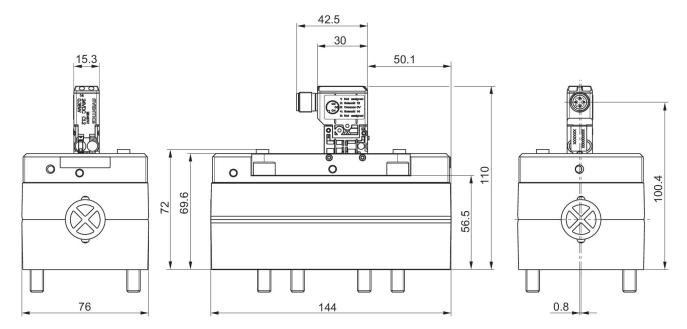
The pressure dew point must be at least 15 $^{\circ}$ C under ambient and medium temperature and may not exceed 3 $^{\circ}$ C .

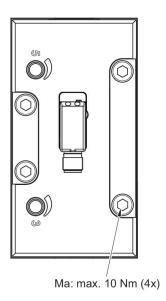
The oil content of compressed air must remain constant during the life cycle.

Use only the approved oils from AVENTICS. Further information can be found in the "Technical information" document (available in https://www.emerson.com/en-us/support).

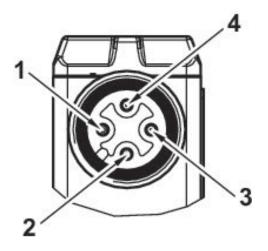


Dimensions





Pin assignments



- 1) not assigned 2) Coil 12 3) 0 V DC 4) Coil 14