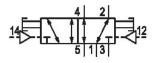
5813330100 2023-12-18

ISO 5599-1, series 581, size 3

Qn = 1400 l/min





Technical data

Industry Industrial Activation Pneumatically

Switching principle 5/2, double solenoid
Connection type Plate connection
Nominal flow Qn 4800 l/min

Compressed air connection output Base plate ISO 5599-1

Min. working pressure

Max. working pressure

Manual override

Sealing principle

ATEX

-0.95 bar

16 bar

with detent

Soft seal

ATEX

II 2G Ex h IIC T6 Gb

II 2D Ex h IIIC T85°C Db IP65

Standards ISO 5599-1
Valve type Spool valve
Version ISO 3

Can be assembled into blocks

Blocking principle

Can be assembled into blocks

Single base plate principle

Min. control pressure 1.5 bar

5/2-directional valve, Series 581, size 3

5813330100 2023-12-18

Max. control pressure16 barMin. ambient temperature-20 °CMax. ambient temperature70 °CMin. medium temperature-20 °CMax. medium temperature70 °C

Medium Compressed air

Max. particle size50 μmMin. oil content of compressed air0 mg/m³Max. oil content of compressed air5 mg/m³

Compressed air connection input Base plate ISO 5599-1

Flow conductance C 18.9 l/(s*bar)

Mounting screw with hexagon socket

Mounting screw tightening torque 10 Nm
Weight 0.85 kg
Housing material Aluminum

Seal material Acrylonitrile butadiene rubber

Part No. 5813330100

Technical information

The min. control pressure must be adhered to, since otherwise faulty switching and valve failure may result!

The pressure dew point must be at least 15 °C less than ambient and medium temperature and may not exceed 3 °C.

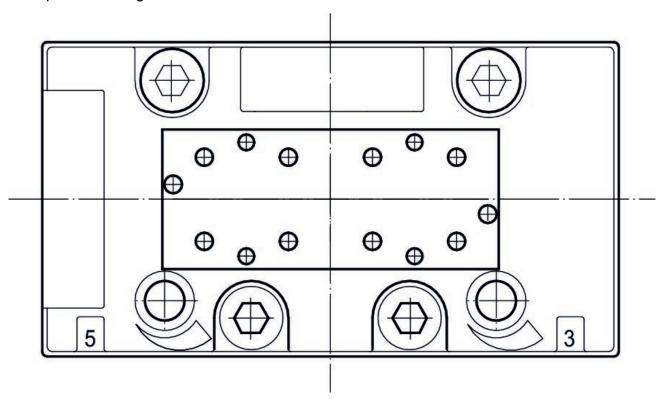
The oil content of compressed air must remain constant during the life cycle.

Use only the approved oils from AVENTICS. Further information can be found in the "Technical information" document (available in https://www.emerson.com/en-us/support).

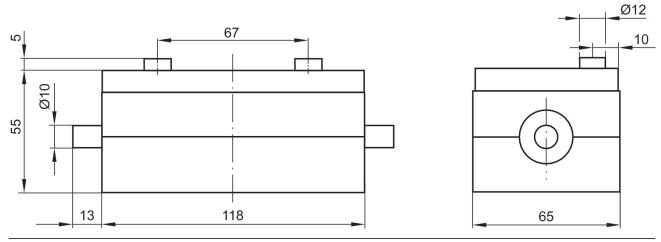
Fig. 1

5813330100 2023-12-18

Hole pattern for logic modules



Dimensions



With manual override