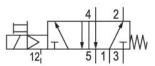
5/2-directional valve, Series 581, size 3 5813110720

ISO 5599-1, size 3, series 581

■ Qn = 4100 ... 4800 l/min





Technical data

Industry Industrial Activation Electrically Nominal flow Qn 4800 l/min Switching principle 5/2 Compressed air connection output Base plate ISO 5599-1 Working pressure min. -0.95 bar Working pressure max 10 bar DC operating voltage 24 V Voltage tolerance DC -10% / +10%

Manual override with detent Electrical connection type Plug Electrical connection size M12 Electr. connection 4-pin Actuating control Single Solenoid Sealing principle Soft Seal Pilot Internal Standards ISO 5599-1 Pilot valve width 16 mm



Valve type Spool valve Blocking principle Single base plate principle Connection type Plate connection Return With spring return Compressed air connection input Base plate ISO 5599-1 Compressed air connection, exhaust Base plate ISO 5599-1 Compressed air connection pilot exhaust Base plate ISO 5599-1 Power consumption DC 0.35 W Flow conductance C 18.9 l/(s*bar) Frame size ISO 3 Control pressure min. 3 bar Control pressure max. 10 bar Min. ambient temperature 0 °C Max. ambient temperature 50 °C Min. medium temperature 0°C Max. medium temperature 50 °C

Medium Compressed air Max. particle size 5 µm Oil content of compressed air min. 0 mg/m³ Oil content of compressed air max. 5 mg/m³ Protection class with connection IP65 Protective circuit Z-diode LED status display Yellow Duty cycle 100 % Typ. switch-on time 22 ms Typ. switch-off time 54 ms mounting screws with hexagon socket Mounting screw tightening torque 10 Nm Weight 0.9 kg Housing material Aluminum Seal material Acrylonitrile butadiene rubber Part No. 5813110720

Technical information

Switch-on power: 1 W for 40 ms

The min. control pressure must be adhered to, since otherwise faulty switching and valve failure may result!

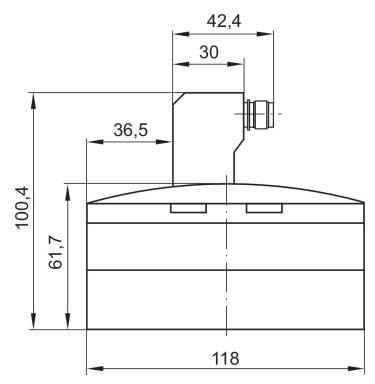
The pressure dew point must be at least 15 $^\circ C$ under ambient and medium temperature and may not exceed 3 $^\circ C$.

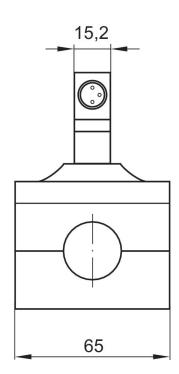
The oil content of compressed air must remain constant during the life cycle.

Use only the approved oils from AVENTICS. Further information can be found in the "Technical information" document (available in https://www.emerson.com/en-us/support).

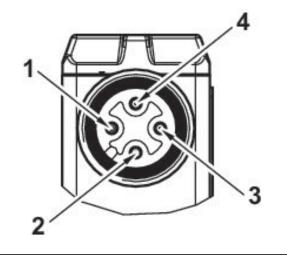


Dimensions





Pin assignments



1) not assigned 2) Coil 12 3) 0 V DC 4) Coil 14

