
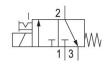
5790200210

# **AVENTICS Series 490/579/589 Directional Control Valves**

The AVENTICS Series 490/579/589 have a robust polymer housing that can be mounted individually or as a block. They cover a large range of voltages and feature fast connections for pneumatic tubing.





### Technical data

Industry Industrial
Activation Electrically
Valve type Poppet valve

Switching principle 3/2, with spring return

Valve function NC

Sealing principle Soft seal

Connection type Pipe connection

Manual override with detent

Compressed air connection input  $\emptyset$  8x1 Compressed air connection output  $\emptyset$  6x1

Nominal flow Qn 50 I/min

Min. working pressure 0 bar Max. working pressure 7 bar

Electrical connection type Plug

Electrical connection size ISO 15217, form C

## 3/2-directional valve, Series 579

2023-11-02

5790200210

Protection class with connection IP65

Reverse polarity protection Protected against polarity reversal

Operational voltage 12 V DC
Operational voltage DC 12 V

Voltage tolerance DC -10% / +10%

Coil width 20 mm Power consumption DC 2 W

Duty cycle 100 %
Typ. switch-on time 20 ms
Typ. switch-off time 23 ms

Blocking principle Inlet valve

Can be assembled into blocks

Can be assembled into blocks

Min. ambient temperature -15 °C

Max. ambient temperature 50 °C

Min. medium temperature -15 °C

Max. medium temperature 50 °C

Medium Compressed air

Min. oil content of compressed air 0 mg/m³ Max. oil content of compressed air 1 mg/m³ Max. particle size 5  $\mu$ m

Weight 0.079 kg

Material

Housing material Polyamide

Seal material Acrylonitrile butadiene rubber

Part No. 5790200210

### **Technical information**

Versions with voltage of less than 50 V DC do not have a protective ground.

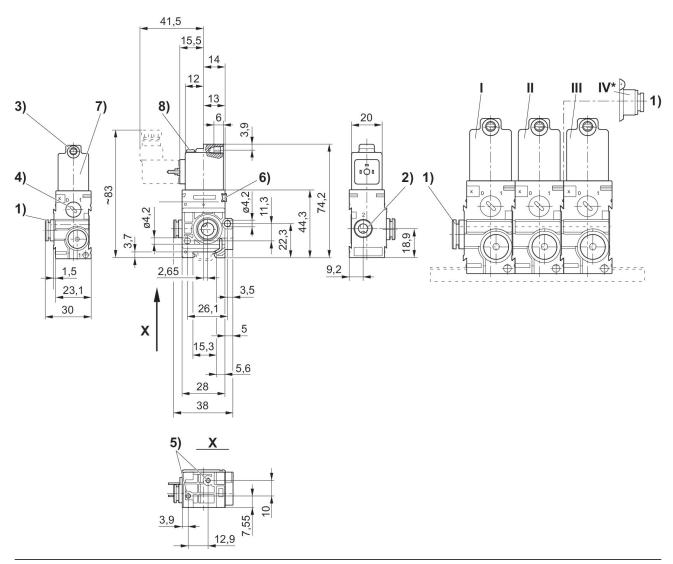
The min. control pressure must be adhered to, since otherwise faulty switching and valve failure may result!

The pressure dew point must be at least 15 °C less than ambient and medium temperature and may not exceed 3 °C.

The oil content of compressed air must remain constant during the life cycle.

Use only the approved oils from AVENTICS. Further information can be found in the "Technical information" document (available in https://www.emerson.com/en-us/support).

### **Dimensions**



<sup>1)</sup> Port 1 2) Port 2 3) Port 3 core Ø for M5 4) Manual override 5) Pocket hole 6 mm deep for 3.5 self-tapping screw 6) Mounting space for name plate 7) Coil can be rotated at 180° intervals 8) LED \* Air conn. module (item IV) mounted onto stacking valve (item II) permits additional air supply from right hand side. End valve (item III) not required.

I = Inlet valve, II = Stacking valve, III = End valve