E/P pressure regulator, Series ED05

5610141510

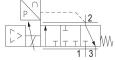
Series ED05

2024-04-30

Series ED05

The AVENTICS ED05 direct-acting pressure regulator ensures sensitive pressure control by combining digital control electronics with innovative proportional technology. The robust poppet valve technology, a large opening cross-section and the use of a soft-sealing valve seat make the valve highly resistant to contamination.





Technical data

Control Directly controlled

Control Analog

Function Air exhaust

Actual output value Analog
Min. regulation range 0 bar

Max. regulation range 10 bar

Min. working pressure 0 bar

Max. working pressure 11 bar Hysteresis < 0,06 bar

Medium Compressed air

5%

Nominal flow Qn 1000 l/min

Min. ambient temperature 0 °C

Max. ambient temperature 70 °C

Min. medium temperature 0 °C Max. medium temperature 70 °C

Operational voltage DC 24 V

Protection class IP65

Max. particle size 50 μm

Permissible ripple

E/P pressure regulator, Series ED05

Series ED05

2024-04-30

Min. oil content of compressed air 0 mg/m³

Max. oil content of compressed air 1 mg/m³

Type Poppet valve

Mounting orientation $\alpha = 0-90^{\circ} \beta = 0-90^{\circ}$

Certificates CE declaration of conformity

Compressed air connection input G 1/4
Compressed air connection output G 1/4
Compressed air connection, exhaust G 1/4
Electrical connection type Plug

Electrical connection size ISO 15217, form C Signal connection input and output

Signal connection Plug

Signal connection ISO 15217, form C

Actual output value 4 ... 20 mA
Nominal input value 4 ... 20 mA
Industry Industrial
Weight 1.1 kg

Material

5610141510

Housing material Die-cast aluminum

Steel, chrome-plated

Seal material Hydrogenated acrylonitrile butadiene rubber

Part No. 5610141510

Technical information

With oil-free, dry air, other installation positions are possible on request.

The protection class is only ensured when the plug is mounted properly. For detailed information, see operating instructions.

The min. control pressure must be adhered to, since otherwise faulty switching and valve failure may result!

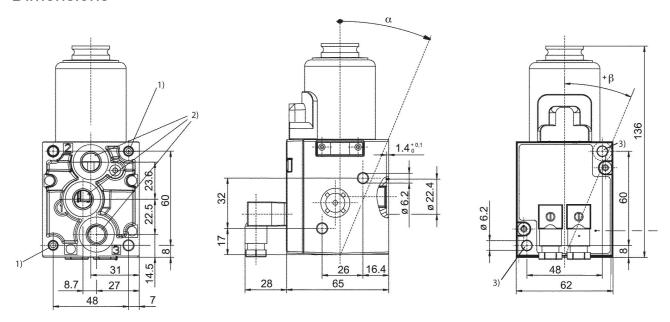
The pressure dew point must be at least 15 °C less than ambient and medium temperature and may not exceed 3 °C.

The oil content of compressed air must remain constant during the life cycle.

Use only the approved oils from AVENTICS. Further information can be found in the "Technical information" document (available in https://www.emerson.com/en-us/support).

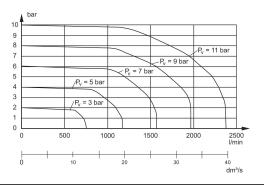
5610141510 ED03 2024-04-30

Dimensions



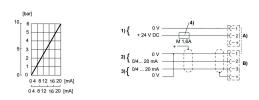
- 1) Core hole 15 mm deep for self-tapping screws M6
- 2) Universal threaded connection, suitable for G1/4 according to ISO 228/1:2000 and 1/4-27 NPTF
- Through hole

Flow diagram



Pv = Supply pressure Connect the plug via a shielded cable to ensure EMC

Fig. 1
Characteristic and pin assignment for current control with actual output value



- 1) Operational voltage
- 2) Input current nominal value (ohmic load 100 Ω , max. 50 mA.) The voltage at the nominal input value may not exceed 12 V.
- 4) actual output value (max. total resistance of downstream devices < 300 O).
- 3) The operating voltage must be protected by an external M 1.6 A fuse. Connect plug 2 via a shielded cable to ensure EMC. A) Plug 1 B) Plug 2

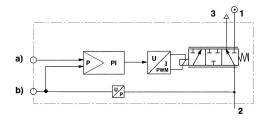
E/P pressure regulator, Series ED05

5610141510

Series ED05

2024-04-30

Functional diagram



- a) Nominal input value b) Actual output value The E/P pressure control valve modulates the pressure corresponding to an analog electrical nominal
- Operating pressure
 Working pressure
 Exhaust