2999696600

AVENTICS Series BCR Bellow actuators

2024-03-15

AVENTICS Series BCR Bellow actuators

The AVENTICS Series BCR bellow cylinders are designed for applications that require very high forces with a mounting ring (no covers) and bellows made of natural rubber elastomer for direct mounting to suitable connection surfaces in the system. Therefore, the connection geometry is freely configurable.





Technical data

Industry Industrial Bellows single

Type Bellow actuator with mounting ring

Functional principle Single-acting, retracted without pressure

Cover diameter 451 mm 20° Max. permissible angle of tilt Max. effective stroke 92 mm Min. radial installation space 570 mm Min. installation height 53 mm Max. installation height 145 mm 67000 N Min. force 107000 N Max. force Min. working pressure 0 bar 8 bar Max. working pressure

Min. ambient temperature -40 °C Max. ambient temperature 70 °C

Medium Compressed air

Reduced service life at a temperature greater

than

Pressure for determining forces 6 bar

50 °C

2999696600

AVENTICS Series BCR Bellow actuators

Weight 7.3 kg 2024-03-15

Material

Material bellow caoutchouc/butadiene caoutchouc

Material mounting ring

Material clamping ring

Part No.

Aluminum

2999696600

Technical information

Compliance with the minimum height H min. as well as the maximum height H max. must be ensured with end stops.

Use at operating height ≥ Hmax: only permitted upon approval by AVENTICS

Further information on vibration isolation can be found in the "Technical information" document (available in the MediaCentre).

The pressure dew point must be at least 15 °C less than ambient and medium temperature and may not exceed 3 °C.

The oil content of compressed air must remain constant during the life cycle.

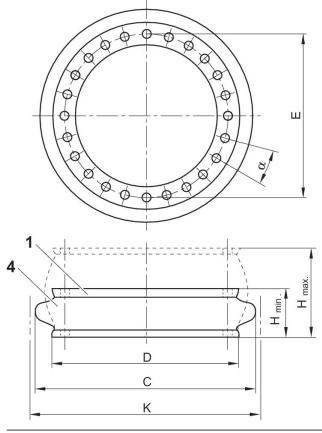
Use only the approved oils from AVENTICS. Further information can be found in the "Technical information" document (available in https://www.emerson.com/en-us/support).

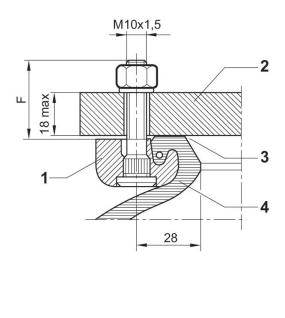
2999696600

Dimensions

AVENTICS Series BCR Bellow actuators

2024-03-15





section of mounted bead ring with staybolt 1. mounting ring 2. machine part 3. sealing surface *) 4. bellow * recommendation for surface finish: if the surface is turned or cylindrically ground: Ra 6 if the surface is milled or surface ground: Ra 0,8 suitable tightening torque M8: 25 Nm, M10: 40 Nm, M16: 70 Nm air connection in the mounting part

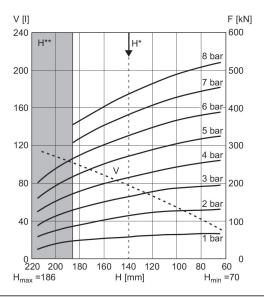
Part No.	H min.	H max.	С	D	К	Min. re- turn force
2999697410	51	158	452	384	490	400
2999696600	53	145	530	451	570	90
2999697310	55	153	585	517	625	730
1971132000	55	186	725	638	770	670
2999699610	70	186	950	890	1000	1500

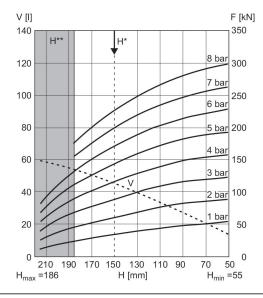
2999696600

AVENTICS Series BCR Bellow actuators

Force-displacement diagram 2999699610 Force-displacement diagram 1971132000

2024-03-15

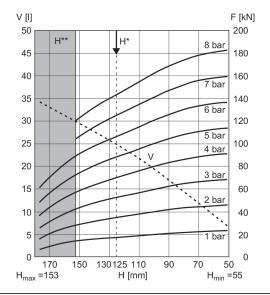




V = volume H = height H* = recommended operating height for vibration isolation H** = use permitted only upon approval by AVENTICS 1 kN = 1000 N

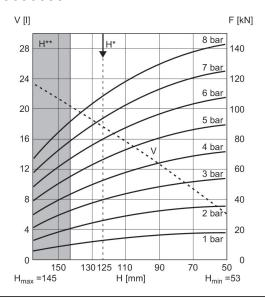
V = volume H = height H* = recommended operating height for vibration isolation H** = use permitted only upon approval by AVENTICS 1 kN = 1000 N

Force-displacement diagram 2999697310



V = volume H = height H* = recommended operating height for vibration isolation H** = use permitted only upon approval by AVENTICS 1 kN = 1000 N

Force-displacement diagram 299969600



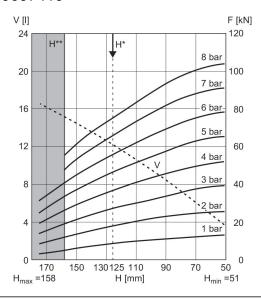
V = volume H = height H* = recommended operating height for vibration isolation H** = use permitted only upon approval by AVENTICS 1 kN = 1000 N

2999696600

AVENTICS Series BCR Bellow actuators

Force-displacement diagram 2999697410

2024-03-15



V = volume H = height H* = recommended operating height for vibration isolation H** = use permitted only upon approval by AVENTICS 1 kN = 1000 N