AVENTICS Series BCR Bellow actuators

2024-03-15

#### **AVENTICS Series BCR Bellow actuators**

The AVENTICS Series BCR bellow cylinders are designed for applications that require very high forces with a mounting ring (no covers) and bellows made of natural rubber elastomer for direct mounting to suitable connection surfaces in the system. Therefore, the connection geometry is freely configurable.



Technical data	
Industry	Industrial
Bellows	triple
Туре	Bellow actuator with mounting ring
Functional principle	Single-acting, retracted without pressure
Cover diameter	451 mm
Max. permissible angle of tilt	30 °
Max. effective stroke	286 mm
Min. radial installation space	570 mm
Min. installation height	114 mm
Max. installation height	400 mm
Min. force	65000 N
Max. force	114000 N
Min. working pressure	0 bar
Max. working pressure	8 bar
Min. ambient temperature	-40 °C
Max. ambient temperature	70 °C
Medium	Compressed air
Reduced service life at a temperature greater than	50 °C
Pressure for determining forces	6 bar



<b>Series BCR</b> 1951282000		AVENTICS Series BCR Bellow
Maight	12.5 kg	actuators
Weight	12.5 Kg	2024-03-15
Material		
Material bellow	caoutchouc/butadiene ca	outchouc
Material mounting ring	Aluminum	

Aluminum 1951282000

Technical information

Material clamping ring

Part No.

Compliance with the minimum height H min. as well as the maximum height H max. must be ensured with end stops.

Use at operating height ≥ Hmax: only permitted upon approval by AVENTICS

Further information on vibration isolation can be found in the "Technical information" document (available in the MediaCentre).

The pressure dew point must be at least 15 °C less than ambient and medium temperature and may not exceed 3 °C.

The oil content of compressed air must remain constant during the life cycle.

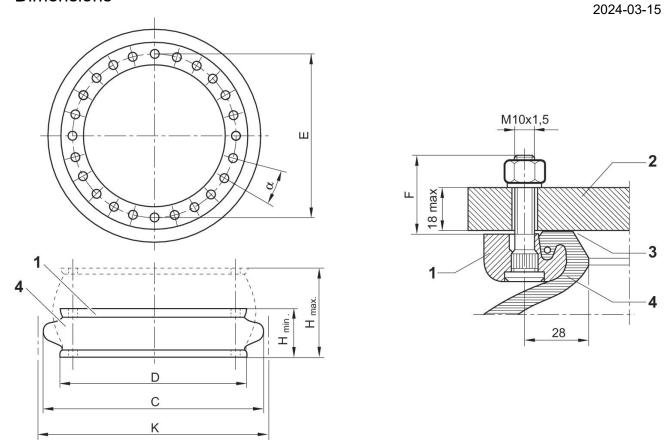
Use only the approved oils from AVENTICS. Further information can be found in the "Technical information" document (available in https://www.emerson.com/en-us/support).



1951282000

#### Dimensions

AVENTICS Series BCR Bellow actuators



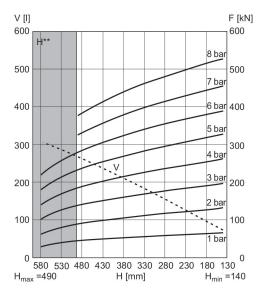
section of mounted bead ring with staybolt 1. mounting ring 2. machine part 3. sealing surface \*) 4. bellow \* recommendation for surface finish: if the surface is turned or cylindrically ground: Ra 6 if the surface is milled or surface ground: Ra 0,8 suitable tightening torque M8: 25 Nm, M10: 40 Nm, M16: 70 Nm air connection in the mounting part

Part No.	H min.	H max.	С	D	E ±2		α°	K	Min. re- turn force
1946272000	114	404	462	384	350	31,8	20	510	600
1951282000	114	400	521	451	419	31,8	15	570	420
2999698310	114	419	600	517	482	31,8	15	650	400
1971372000	126	480	725	638	596	31,8	11,25	775	800
2999697110	140	490	950	890	830	26,8	9	1000	7500



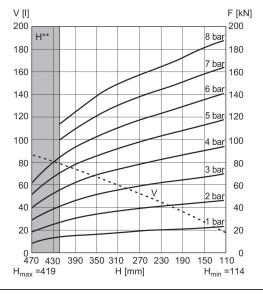
1951282000

## Force-displacement diagram 2999697110



V = volume H = height H\* = recommended operating height for vibration isolation H\*\* = use permitted only upon approval by AVENTICS 1 kN = 1000 N

# Force-displacement diagram 2999698310



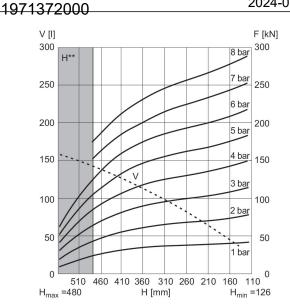
V = volume H = height H\* = recommended operating height for vibration isolation H\*\* = use permitted only upon approval by AVENTICS 1 kN = 1000 N

#### Force-displacement diagram

actuators 2024-03-15

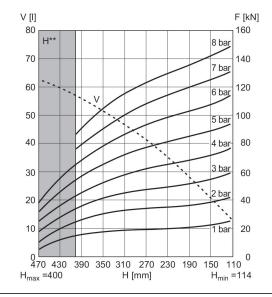
**Bellow** 

AVENTICS Series BCR



V = volume H = height H\* = recommended operating height for vibration isolation H\*\* = use permitted only upon approval by AVENTICS 1 kN = 1000 N

# Force-displacement diagram 1951282000



V = volume H = height H\* = recommended operating height for vibration isolation H\*\* = use permitted only upon approval by AVENTICS 1 kN = 1000 N

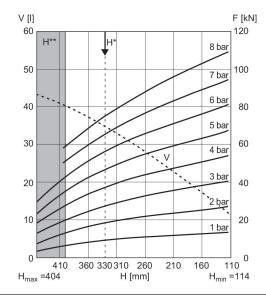


1951282000

# Force-displacement diagram

AVENTICS Series BCR Bellow actuators

2024-03-15



V = volume H = height H\* = recommended operating height for vibration isolation H\*\* = use permitted only upon approval by AVENTICS 1 kN = 1000 N

