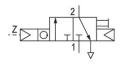
Pneumatic counters





Technical data

Industry Industrial

Version NC
Mounting orientation Any

Medium Compressed air

Max. particle size 40 µm 0°C Min. ambient temperature 60 °C Max. ambient temperature 0°C Min. medium temperature 60 °C Max. medium temperature Min. oil content of compressed air 0 mg/m³ Max. oil content of compressed air 1 mg/m³ Display 5-digit

Logic function Pneumatic/mechanic counter, adding

with fixed pre-selection

Return Automatic

Manually via a button

Compressed air connection input M5
Compressed air connection output M5
Min. working pressure 2 bar
Max. working pressure 8 bar

Pneumatic presetting counter (add)

2023-10-11

0821304016

Pulse duration counting > 8 ms
Pulse duration return > 180 ms
Pause duration counting > 10 ms
Pause duration return > 50 ms
Weight 0.19 kg
Part No. 0821304016

Technical information

The pressure dew point must be at least 15 °C less than ambient and medium temperature and may not exceed 3 °C.

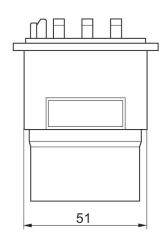
The min. control pressure must be adhered to, since otherwise faulty switching and valve failure may result!

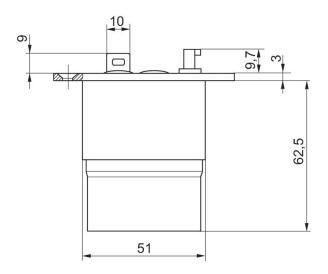
The pressure dew point must be at least 15 °C less than ambient and medium temperature and may not exceed 3 °C.

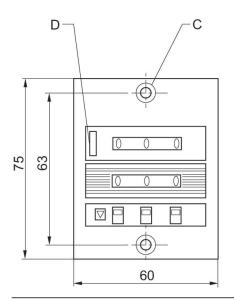
The oil content of compressed air must remain constant during the life cycle.

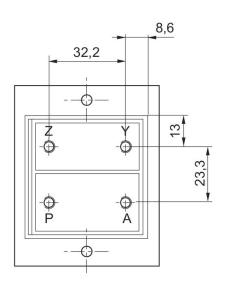
Use only the approved oils from AVENTICS. Further information can be found in the "Technical information" document (available in https://www.emerson.com/en-us/support).

Fig. 2



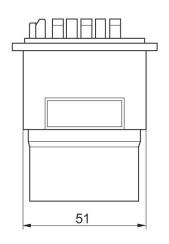


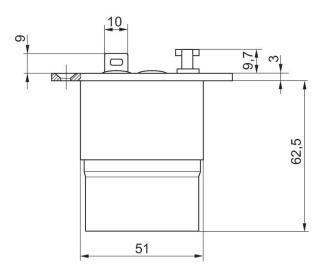


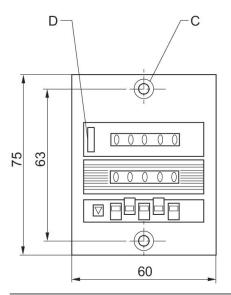


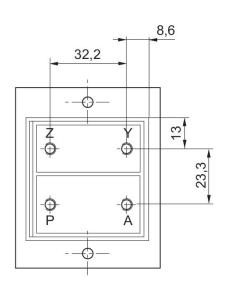
P (1) = compressed air connection
Z = counting signal
Y = return signal
A (2) = output signal
C = countersink DIN 74-Af4 D = reset key
Included in the delivery contents: 2 oval head countersunk screws DIN 966 St M4 x 16 2 spring rings A4 DIN 124 2 hexagonal nuts M4 DIN 934

Fig. 1





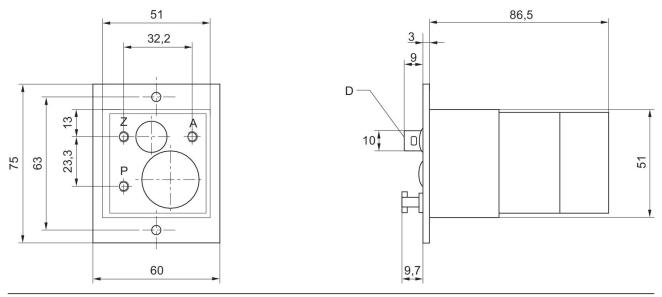




P (1) = compressed air connection
Z = counting signal
Y = return signal
A (2) = output signal
C = countersink DIN 74-Af4 D = reset key
Included in the delivery contents: 2 oval head countersunk screws DIN 966 St M4 x 16 2 spring rings A4 DIN 124 2 hexagonal nuts M4 DIN 934

0821304016

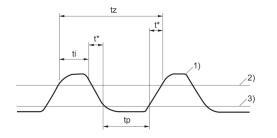
Fig. 3



P (1) = compressed air connection Z = counting signal A (2) = output signal

D = reset key
Included in the delivery contents: 2 oval head countersunk screws DIN 966 St M4 x 16 2 spring rings A4 DIN 127 2 hexagonal nuts M4 DIN 934

Counting frequency



¹⁾ Counting impulse 2) Response pressure -[[0.8] bar

³⁾ Release pressure -[[0.15] bar]

ti = min. pulse duration tp = min. pause duration tz = time for counting pulse = ti + tp + 2t* t* = dependent on pressure and pipe length (values must be determined)