0821302513

AVENTICS Series NL4 Air Preparation Units

The AVENTICS Series NL maintenance units are suitable for all areas: as individual components or as assembled maintenance units, for centralized or decentralized compressed air preparation, in compact or powerful versions, for use in high or low temperatures. This line offers a complete, customizable compressed air preparation technology. It includes an option to combine every component in the Series to achieve the desired function, making it possible to adjust the components precisely to the application requirements.





Technical data

Industry Industrial

Function Precision pressure regulator

Parts Precision pressure regulator

Pressure gauge without pressure gauge

Mounting orientation Any

Regulator type Diaphragm-type pressure regulator

Port G 1/2

Nominal flow Qn 6000 I/min

Min. regulation range 0.5 bar

Max. regulation range 10 bar

0.5 bar Min. working pressure 16 bar

Max. working pressure -10 °C Min. ambient temperature

60 °C Max. ambient temperature

Activation Mechanical

Regulator function with relieving air exhaust

Regulator type Can be assembled into blocks

Pressure supply single

not lockable Lock type

Precision pressure regulator, Series NL4-RGP

2024-04-24

0821302513

Max. internal air consumption q_v 2.6 l/min

Medium Compressed air

Neutral gases

Recommended pre-filtering 5 μm
Weight 0.867 kg

Material

Housing material Die cast zinc

Material front plate Acrylonitrile butadiene styrene Seal material Acrylonitrile butadiene rubber

Part No. 0821302513

Technical information

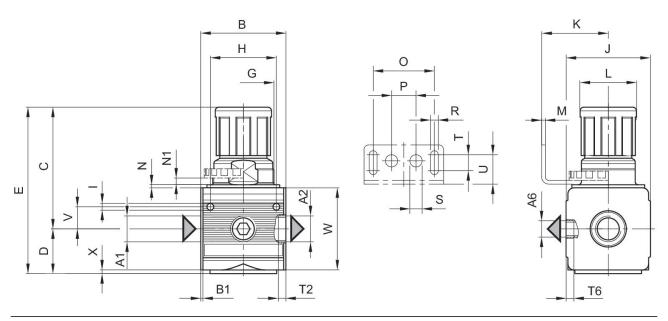
The pressure dew point must be at least 15 °C less than ambient and medium temperature and may not exceed 3 °C.

Nominal flow Qn with secondary pressure p2 = 6 bar at Δp = 1 bar

A change in the flow direction (from air supply on the left to air supply on the right) occurs by rotating installation by 180° about the vertical axis. Please see the operating instructions for further details.

Order pressure gauge separately

Dimensions



A1 = input A2 = output

A6 = output

Dimensions in mm

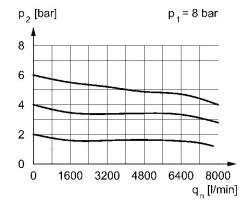
Part No.	A1	A2	A6	В	B1	С	D	Е	G
0821302511	G 1/2	G 1/2	G 1/4	69.6	1.8	97	35.5	132.5	M50x1,5
0821302512	G 1/2	G 1/2	G 1/4	69.6	1.8	97	35.5	132.5	M50x1,5
0821302513	G 1/2	G 1/2	G 1/4	69.6	1.8	97	35.5	132.5	M50x1,5

Part No.	Н			К		М	N	N1	0
0821302511	54	5.5	69	54.5	46	3	3	5.5	50
0821302512	54	5.5	69	54.5	46	3	3	5.5	50
0821302513	54	5.5	69	54.5	46	3	3	5.5	50

Part No.	Р	R	S	Т	T2	T6	U	V	W
0821302511	20	6.4	10	13	13	7	24	18	67
0821302512	20	6.4	10	13	13	7	24	18	67
0821302513	20	6.4	10	13	13	7	24	18	67

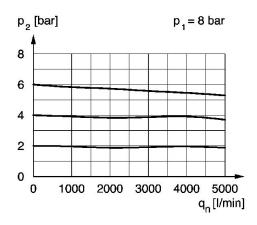
Part No.	X
0821302511	2
0821302512	2
0821302513	2

Flow rate characteristic, p2 = 0,05 - 7 bar



p1 = Working pressure p2 = Secondary pressure qn = Nominal flow p2 = 0.5 - 10 bar

Flow rate characteristic, p2 = 0,05 - 7 bar

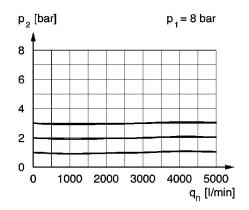


p1 = Working pressure p2 = Secondary pressure qn = Nominal flow p2 = 0.2 - 6 bar

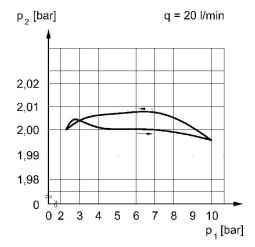
Precision pressure regulator, Series NL4-RGP

0821302513

Flow rate characteristic, p2 = 0,05 - 7 bar



Pressure characteristics curve



p1 = Working pressure p2 = Secondary pressure qn = Nominal flow p2 = 0,1 - 3 bar

p1 = working pressure p2 = secondary pressure q = flow rate