2024-04-24

AVENTICS Series NL6 Air Preparation Units

The AVENTICS Series NL maintenance units are suitable for all areas: as individual components or as assembled maintenance units, for centralized or decentralized compressed air preparation, in compact or powerful versions, for use in high or low temperatures. This line offers a complete, customizable compressed air preparation technology. It includes an option to combine every component in the Series to achieve the desired function, making it possible to adjust the components precisely to the application requirements.





Technical data

0821300132

Industry Industrial

Parts Filter pressure regulator

Reservoir reservoir, polycarbonate, without protective guard

Port G 1

Nominal flow Qn 15000 I/min

Filter porosity 5 µm

Condensate drain semi-automatic, open without pressure

Pressure gauge with pressure gauge

Min. working pressure

Max. working pressure

1.5 bar

16 bar

Min. ambient temperature

-10 °C

Max. ambient temperature

60 °C

Min. regulation range 0.5 bar Max. regulation range 10 bar

Lock type not lockable

Type 1-part

Type Can be assembled into blocks

Pressure supply single Mounting orientation vertical

Regulator type Diaphragm-type pressure regulator

Filter pressure regulator, Series NL6-FRE

NL6

0821300132 2024-04-24

Regulator function with relieving air exhaust

Max. Internal air consumption 0.5 l/min

Filter element exchangeable

Filter reservoir volume 125 cm³ Max. achievable compressed air class acc. to 6 : 7 : -

ISO 8573-1:2010

Medium Compressed air

Neutral gases

Weight 2.25 kg

Material

Housing material Die-cast aluminum

Seal material Acrylonitrile butadiene rubber

Material front plate Acrylonitrile butadiene styrene

Material reservoir Polycarbonate

Material protective guard Steel, chrome-plated

Material filter insert Polyethylene Part No. 0821300132

Technical information

The pressure dew point must be at least 15 °C less than ambient and medium temperature and may not exceed 3 °C.

Nominal flow Qn with secondary pressure p2 = 6 bar at Δp = 1 bar

Note: Polycarbonate reservoirs are susceptible to solvents, supplementary information can be found at "Customer information".

A change in the flow direction (from air supply on the left to air supply on the right) occurs by rotating installation by 180° about the vertical axis. Please see the operating instructions for further details.

Also suitable for separation of fluid oil or water due to the design.

The rear pressure gauge connection on the pressure regulator is closed with a blanking plug, the front connection is open. Depending on the customer application, a second blanking plug may be necessary. Please order separately (see accessories).

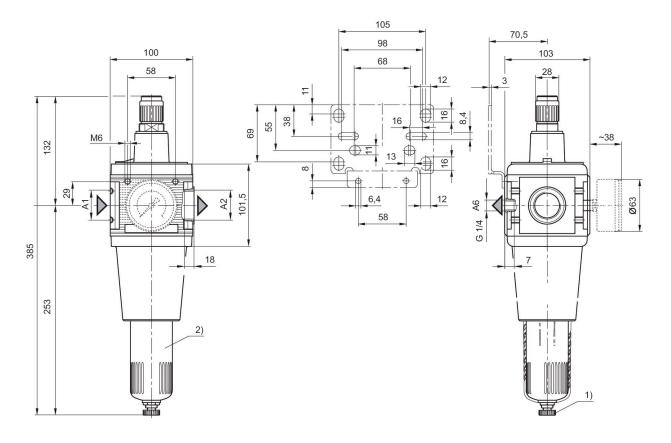
Mounting: mounting bracket 1821336017 / block assembly kit 1827009593

Metal protective guard can be retrofitted for all polycarbonate reservoirs

Pressure gauge enclosed separately

2024-04-24

Dimensions in mm



A1 = input A2 = output

A6 = output

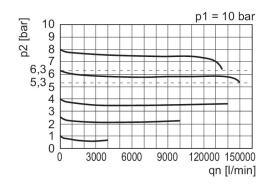
¹⁾ Semi-automatic condensate drain

²⁾ Reservoir: polycarbonate

Filter pressure regulator, Series NL6-FRE

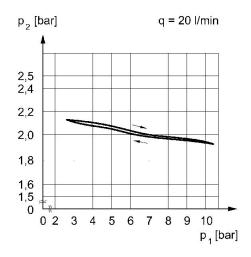
0821300132 2024-04-24

Flow rate characteristic, p2 = 0,05 - 7 bar



p1 = Working pressure

Pressure characteristics curve



p2 = Secondary pressure

qn = Nominal flow

p1 = Working pressure p2 = Secondary pressure qn = Nominal flow

q = flow rate